

State Level Bankers' Committee, Goa State

Agenda & Background Papers of

102nd SLBC Meeting

VENUE

HOTEL MANDOVI Panaji, Goa

Date : 25th September, 2018

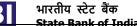
संयोजक Convener



कृषी व्यवसाय विभाग, स्थानीय प्रधान कार्यालय, बांद्रा-कुर्ला संकुल, मुंबई – ४०००५१, भारतीय स्टेट बैंक State Bank of India

Agri Business Unit Local Head Office, Bandra Kurla Complex, Mumbai – 400051,

SLBC Meeting : Dt. 25-09-2018





राज्य स्तरीय बैंकर्स समिती,गोवा

STATE LEVEL BANKERS' COMMITTEE, GOA

मार्गदर्शी बैंक विभाग, दूसरी मंजील, स्थानीय प्रधान कार्यालय,"सिनर्जी" सी-६, जी-ब्लॉक, बांद्रा-कुर्ला संकुल, बांद्रा (पूर्व), मुंबई - ४०००५१. Lead Bank Depl., 2nd Floor, Local Head Office,"Synergy", C-6,'G' Block, Bandra-Kurla Complex, Bandra (E), Mumbai - 400 051.

Tel.: 022 - 2644 5204, 2644 5239, 5235 + Fax: 022 - 2644 5207, 5235 + E-mail: slbc.goa@sbi.co.in / cmfi.zopan@sbi.co.in + website: www.slbcgoa.com

ALL MEMBERS STATE LEVEL BANKER'S COMMITTEE FOR GOA STATE

No. RBU/LB-12/SLBC/G/489

Date: 14.09.2018

Dear Sir,

102ND SLBC GOA MEETING FOR THE QUARTER ENDED JUNE 2018 AGENDA & BACKGROUND PAPERS

This is to inform you that the 102nd meeting of the State Level Bankers' Committee Goa will be held on Tuesday the 25th September, 2018 to review the performance for the quarter ended June 2018, in respect of Annual Credit Plan 2018-19, Govt. Sponsored Schemes, Financial Inclusion and other related matters. The details of date, time and venue are as under:

Date : 25.09.2018 (Tuesday) Time : 11.00 a.m. Venue : Hotel MANDOVI Panaji Goa

3. The agenda and background papers for above meeting are being uploaded shortly in SLBC Goa website (<u>www.slbcgoa.com</u>). Kindly make it convenient to attend the meeting. Please send us confirmation of participation with name, designation, contact details of the official attending the meeting by email to <u>slbc.goa@sbi.co.in</u> & <u>cmfi.zopan@sbi.co.in</u>.

Yours faithfully,

GENERAL MANAGER & CONVENER, SLBC GOA.



INDEX

Agenda	Particulars	Page
Point No.		No.
1	Confirmation of Minutes of 101 st SLBC Meeting dated 01.06.2018	5-15
	Review of Financial Inclusion Initiatives, expansion of banking network and	
2	Financial Literacy	16-23
	a. Status of opening of banking outlets in unbanked villages, CBS-enabled banking outlets at the unbanked rural centres (URCs).	
	b. Review of operations of Business Correspondents-hurdles / issues involved.	
	c. Progress in increasing digital modes of payment in the State, provision of continuous connectivity with sufficient bandwidth, resolving connectivity issues / connectivity options (Bharat Net, VSAT, etc) installation of ATMs and POS machines and status of implementation of e-receipts and e-payments in the State.	
	d. Status of rollout of Direct Benefit Transfer in the State. Aadhaar seeding and authentication.	
	e. Review of inclusion of Financial Education in the School Curriculum, Financial literacy initiatives by banks (particularly digital financial literacy).	
	f. Creating awareness about various schemes, subsidies, facilities e.g. Crop insurance, renewable energy.	
	g. Review of efforts towards end to end projects involving all stakeholders in the supply chain.	
	h. Status of Financial Inclusion in the State of Goa.	
3	Review of Credit disbursement by banks	24-42
	a. Achievement under ACP of the State, Priority Sector Lending.	
	 b. Discussion on lending towards government sponsored schemes (DAY- NRLM, DAY-NULM, MUDRA, Stand-up India, PMEGP etc.) and impact of these Schemes. 	
	c. Flow of credit to MSMEs and for affordable housing.	
	d. KCC loan, Crop insurance under PMFBY	
	e. Grant of Education Loans.	
	f. Progress under SHG –bank linkage	
4	Doubling of Farmer's Income by 2022	43
5	CD Ratio, Review of Districts with CD Ratio below 40% and working of Special Sub-commi9ttees of the DCC (SCC)	44
6	Position of NPAs in respect of Schematic lending, Certificate Cases and Recovery of NPAs.	45
7	Review of restructuring of loans in natural calamity affected districts in the State, if any	46 3



8	Discussion on policy initiatives of the Central / State Government / RBI (industrial policy, MSME policy, Agriculture policy, Start-up policy, etc.) and expected involvement of banks.	47-58
9	Discussion on improving rural infrastructure / credit absorption capacity	59
	a. Any large project conceived by the State Govt. To help improve CD Ratio.	
	b. Explore the Scope of State-specific potential growth areas and the way	
	forward-choosing partner banks.	
	c. Discussion on findings of region-focused studies, if any and	
	implementing the suggested solutions.	-
	d. Identification of gaps in rural and agriculture infrastructure which need	
	financing (rural godowns, solar power, agro processing, horticulture,	
10	allied activities, agri-marketing etc.)	60.61
10	Efforts towards skill development on mission mode partnering with KVK,	60-61
	Horticulture Mission, National Skill Development Corporation, ASCI, etc.,	
11	including a review of functioning of RSETIS.	()
11	Steps taken for improving land records, progress in digitization of land record and seamless loan disbursement.	62
12		63-65
12	Sharing of success stories and new initiatives at the district level that can be	03-05
	replicated in other districts or across the State.	
13	Discussion on Market Intelligence Issues.	66
	a. Ponzi Schemes / Illegal Activities of Unincorporated Bodies / Firms /	
	Companies Soliciting Deposits from the public.	
	b. Banking related Cyber frauds, phishing, etc.	
	c. Instances of usurious activities by lending entities in the area, cases of	
	over indebtedness.	
	d. Credit related frauds by borrower groups, etc.	
14	Issues remaining unresolved at DCC / DLRC meetings.	67
15	Timely submission of data by Bank, adhering to the schedule of SLBC meeting.	68
16	Other issues	69-77
17	Any other item, with the permission of the Chair	78

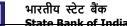


Agenda No.1

Confirmation of minutes of the 101st SLBC Meeting dated 01.06.2018

The Minutes of the 101st SLBC meeting for the quarter ended 31.03.2018 (held on 01.06.2018) were circulated vide letter No. RBU/LB-12/SLBC-G/316 dated 17.07.2018 and is also available on SLBC website <u>www.slbcgoa.com</u> – SLBC meetings.

The Minutes of 101st SLBC meeting held on 01.06.2018 are taken on record. Copy of the minutes is enclosed as Annexure 1 to this agenda note.





राज्य स्तरीय बैंकर्स समिती,गोवा STATE LEVEL BANKERS' COMMITTEE, GOA

मार्गदर्शी बैंक विभाग, दूमरी मंजील, स्थानीय प्रधान कार्यालय,"सिनर्जी" सी-६, जी-ब्लॉक, बांद्रा-कुर्ला संकुल, बांद्रा (पूर्व), मुंबई - ४०००५१. Lead Bank Dept., 2nd Floor, Local Head Office, "Synergy", C-6,'G' Block, Bandra-Kurla Complex, Bandra (E), Mumbai - 400 051.

Tel. ; 022 - 2644 5204, 2644 5239, 5235 + Fex : 022 - 2644 5207, 5235 + E-mail : slbc.goa@sbi.co.in / cmfi.zopan@sbi.co.in + website : www.slbcgoa.com

ALL MEMBER BANKS State Level Bankers' Committee Goa.

NO. RBU/LB/12/SLBC-G/316

Date: 17.07.2018

Dear Sir,

MINUTES OF THE 101st SLBC GOA MEETING HELD ON 01.06.2018

We are pleased to forward the minutes of the 101st State Level Bankers' Committee meeting for the State of Goa held on 01.06.2018 at Panaji Goa.

2. We request you to please initiate necessary action on the points pertaining to you as mentioned on page No. 8 and also advise the present position of action initiated before 31.07.2018.

Yours faithfully,

0 0 **DEPUTY GENERAL MANAGER** & MEMBER SECRETARY, SLBC GOA

Encl: As above

ANNEXURE 1.01

MINUTES OF 101ST MEETING OF STATE LEVEL BANKERS' COMMITTEE, GOA HELD ON 1ST JUNE, 2018 AT HOTEL MANDOVI, PANAJI, GOA

The 101st meeting of State Level Bankers' Committee, Goa State was held on 1st June, 2018, at Hotel Mandovi, Panaji under the Chairmanship of Shri Daulat Havaldar, Finance Secretary, Govt. of Goa. The other officials present during the meeting were Smt. Saloni Narayan, Chief General Manager and convener SLBC Goa, Smt. Meenakshi Gad, Deputy General Manager, Reserve Bank of India, Smt. Kamakshi Pai, General Manager, NABARD, Panaji Regional Office.

The meeting was also attended by other Senior Officers of the State Government and Sponsoring Agencies, Senior Executives of Commercial Banks, representatives of Urban cooperative Banks / State Co-operative Bank, Lead District Managers of North Goa & South Goa districts. The list of participants is enclosed.

2. Smt. Saloni Narayan, Chief General Manager and convener of the meeting welcomed all participants. She narrated highlights of the performance for the quarter ended March, 2018:

i) Priority sector advances stood at 36.35% which were broadly in line with March, 2017 with marginal decrease of about 1.05 basis points.

ii) Advances to minority community stood at 36.74% which is higher than the benchmark of 15%.

iii) Advances to women stood at 11.79% which is also higher than the benchmark of 10%.

iv) PMJDY accounts were 1.48 lakh against 2.08 lakhs for the corresponding period of last year.

v) Under Stand Up India scheme, 80 proposals aggregating Rs.22.89 Crs were sanctioned out of which 63 accounts aggregating Rs.10.83 Crs disbursed so far.

vi) CD ratio excluding NRE deposits works out to 38.83% continues to be an area where attention is warranted.



All Martin

vii) The performance under DIR, advances to SC/ST, weaker sections need a closer look to explore improvement given that they are quite low as against the benchmark.

viii) Advances to AGRI stood at 3.70% of total advances as at the end of the quarter which is far below the benchmark of 18%. The Banks and the Govt. agencies need to work together to increase agri. advances especially in the backdrop of "Doubling of farmer's income by 2022". As per RBI directives, the focus has to be on irrigation, providing quality seeds and nutrients, investment in Wear Housing (WH) and value chain to prevent crop losses and promotion of value addition through food processing, apart from strengthening crop insurance and promotion of ancillary allied activities.

3. Shri Daulat Havaldar in his address stated that Smt. Saloni Narayan has already given statistics about various parameters and we should know what are the priority areas. He further stated that there are difficulties faced by the sizable population dependent on the mining sector and the association of barge owners would like to voice their grievances which are not directly pertained to nationalized banks but to cooperative Banks and other financial institutions. He suggested that whatever will be done, will be within the frame work of laws.

4. Shri Gulab Singh, Director, DFS, stated that all issues emerged in SLBC meetings should be monitored closely and data should be sent to the department for review at secretary level on weekly basis. He also emphasized need to review education loan in the meeting. He further stated that connectivity issues, if any, should be brought to the notice of the department which will be in turn taken with the respective department in the Government. He also stated that Stand Up India scheme should be monitored at branch level as specific targets have been given to the branches.



SLBC Meeting : Dt. 25-09-2018

भारतीय स्टेट बैंक State Bank of India

SBI

Mrs. Meenakshi Gad, Deputy General Manager, in her address 5. stated that Lead bank Scheme has been revamped by RBI as per recommendations of "Committee of Executive Directors" of RBI. She stated that SLBC meetings should primarily focus on policy issues with participation of only senior functionaries of the banks / Government departments. All routine issues may be delegated to Sub Committee(s) of the SLBC. A steering Sub Committee to be constituted in the SLBC to deliberate on agenda proposals from different stakeholders and finalize a compact agenda for the SLBC. The Sub Committee could consist of SLBC convener, RBI and NABARD representatives and senior State Government representatives from the concerned departments e.g. Finance / Institutional Finance and two to three banks having major presence. Other issue specific Sub Committees may be constituted as required. She stated that the Agenda for SLBC meetings should be as per the revised guidelines. She stated that Government of Goa intends to digitalize transactions from October, 2018 and this should be an agenda item to discuss in the meeting. She also urged Government authorities to include chapters on financial inclusion in school curriculum. She narrated the instances where some of the Bank officers have been informing the customers that MUDRA Scheme is closed or they insist for collateral securities under MUDRA Scheme. She also stated the lower CD ratio of the State is always a concern and the Banks to do needful in this regard. She stated RBI's initiative under Project SCORE where banks have done commendable work. She also emphasized that at present only four crops are brought under purview of Crop Insurance Scheme and more and more crops should be brought under the scheme. She also stated that there are complaints coming from education loan borrowers such as loans are granted after closure of admission process or some of the Banks asking for collaterals etc. She also requested Banks to give roadmap as to how they are going for doubling income by 2022. She also stated that since Regional Director of RBI is also a co-chairing the SLBC meeting, his prior approval about suitability of date of SLBC be obtained before finalizing date of SLBC meeting. She



Convener : State Bank of India

. •

informed members of the Financial Literacy Week from June 4 to June 8, 2018 and requested heads of banks to participate wholeheartedly and make it a grand success. Further, she stated that RBI had written a letter with regarding amendments to be made to paras 10 and para 12 of the previous minutes.

6. Ms. Kamakshi S. Pai, General Manager, NABARD, Goa RO, expressed satisfaction about increase in credit flow to priority sectors by 12%, though the achievement under ACP 2017-18 was only 74%. She suggested SLBC to include bank-wise performance in the agenda notes, so that the good performance can be noted by the forum. She cautioned that with the e-commerce players like Amazon, Uber, etc., are being considered for financing to small entrepreneurs under Pradhan Mantri Mudra Yojana, and bankers need to gear up to retain their market share. Keeping in tune with the agenda of doubling of farmer's income, She briefed that NABARD, Goa has prepared Area Development Schemes on Dairy and Cashew development and would be conducting Stakeholders workshops for generating demand for these potential activities under the banking plan and sought the cooperation of bankers and other stakeholders, in grounding the projects.

GM-NABARD also shared the following highlights of National Level Monitoring Committee review of Pradhan Mantri Fasal Bima Yojana for 2017 in its meeting on 8.5.2018.

- Coverage of Gross Cropped Area increased from 22% to 30%.
- ii) Coverage of non-loanee farmers increased from 5% to 24%.
- iii) Sum insured increased from 1.15 lakh to 2.01 lakh crore.
- iv) Average time taken for payment of claims decreased from 7 months to 2 months.
- Number of crop combinations notified increased from 80 to over 200.
- vi) Remote Sensing Technology (RST) being used for smart sampling for crop cutting experiments (CCEs), estimating crop acreage, etc. App developed and used for recording CCEs.
- vii) National Crop Insurance portal (http://pmfby.gov.in) is functional for seamless integration of all stakeholders.

4



भारतीय स्टेट बैंक — State Bank of India

Issues:

- Banks not strictly complying with compulsory coverage of loanee farmers.
- ii) Poor response from bankers to cover non-loanee farmers.
- iii) Aadhaar details of the beneficiaries are not being captured mandatorily.
- iv) Banks have failed to verify whether the crops are actually being grown by the farmers.
- v) Delayed and inaccurate uploading of farmers' data in the national portal.

GM-NABARD informed that the coverage during 2017-18 was 5.4% of the loanees and 0.30% of the gross cropped area in Goa State. Nonloanee farmers have not been covered at all. Coordinated efforts are required for increasing the coverage of farmers / gross cropped area, among Department, Insurance Companies and bankers. Horticulture though a major activity is yet to be covered under PMFBY in the State. GM-NABARD invited the attention of the forum to the Financial Literacy Week from 4th to 8th June 2018 and requested the bankers to make use of the same as an opportunity to liaise with their customers and ensure efficient delivery of services. She also exhorted to bankers to support the Implementing Agencies appointed by NABARD under E-Shakti for collection of master data of all SHGs affiliated to the respective branches. Once streamlined and 'Go live' status achieved, the E-Shakti portal will be a useful tool and ready reckoner for the SHG data on a real time basis and facilitate quality lending by bankers.

7. Shri Naval Kishore Mishra, DGM (ABU) and Member Secretary SLBC Goa then piloted the discussion on agenda. He stated that Vijaya Bank had not submitted data for the quarter ended March, 2018 and Smt. Saloni Narayan instructed to write a letter to General Manager of Vijaya Bank. Opening of a Branch at Cavere Pirla village by Bank of India was examined and Mr. Naik from BOI stated that a survey was conducted and it was found to be not feasible for opening of a branch.

SLBC Meeting : Dt. 25-09-2018

भारतीय स्टेट बैंक State Bank of India

·.'

Instead, he informed that they are considering openinng of a Business Correspondant (BC) outlet in the area. Shri Bharat Soni, AGM Bank of Baroda, gave an update on the opening of the branch at Cola and the issue with BSNL. Connectivity issue was discussed in the meeting. Smt. Annapurna, DGM, Corporation bank stated that there are always Shri Suyash connectivity issues in Pilerne and Farmagudi areas. Asthana, DGM, SBI stated that with the onset of monsoon, there are bound to be more problems in regard to connectivity issue. Customer service could be affected. It was decided that all Banks should write to SBI who in turn will take up the issue collectively with BSNL. BSNL representative assured to sort out connectivity issue and shared his mobile number with the house. It was pointed out that a Joint Liability Group (JLG) has committed a fraud in Central Bank of India. Smt. Saloni Narayan directed to issue an advisery to all Banks in the State of Goa.

The discussion on Financial Inclusion was piloted by Shri R.P. 8. Dy. General Manager (Outreach), SBI, LHO Mumbai. He stated Arora, that now Financial Inclusion has started getting momentum. Recently, there was Gram Swaraj Abhiyan and focus was on opening of PMJDY, PMSBY and PMJJBY accounts in the villages. Now the Government wants to implement in all the villages and therefore Bankers should gear up to take this task in hand. Shri Gulab Singh requested to delete Zero balance accounts. The memebrs felt a need of a specific direction from DFS in this regard. Issue of appointing of BC came up for discussion. Shri Carey Mascarenhas, AGM, RBI, stated that there are still couple of villages in Pernem, Sattari and Sanguem blocks wanting banking facilities and they are making some efforts in that direction. Smt. Kamakshi Pai pointed out that Banks should make due dilligence while appointing BC as they represent Banks. He also stated that a lot of to be done in respect of opening of Atal Pension Accounts in the State. He further stated that there are 28 AADHAAR enrolment centres opened so far in the state of Goa.



....

In continuation of the discussion on Agenda Shri Naval Kishor 9. Mishra pointed out that a large number of proposals under Government Sponsored Schemes are pending with various Banks and Banks should take necessary steps to bring pendency down. Banks have disbursed Rs.148.87 Crs under MUDRA scheme during the year. Smt. Saloni Narayan directed Banks to hold MUDRA camps to improve performance under the scheme. Shri Mishra stated that NPA level of all banks in the state of Goa is 4.11% and that under Government sponsored schemes, He suggested Banks to take help from respective it is 12.63%. Government departments for recovery in NPA accounts. It was pointed out that in some Banks CD ratio is higher but priority sector advances are much less e.g. Konkan Mercantile Bank. Those Banks have to take necessary steps to increase priority sector advances.

Shri Mangirish Pai Raikar, President of Goa Chambers of 10. Commerce stated that 109 SHG groups are providing mid-day meals to schools and they face difficulties in getting financial assistance from Banks. A team of Barge Owners Association was called in the meeting to hear their grievances about problems faced by them in repaying their Shri Raikar further stated that Barge owners in the State are dues. facing difficulties in liquidating their loans accounts as mining activity has been completely stopped in Goa. They have repaid more than 200 Crs of loans availed by them and now about 100 Crs are remaining to be paid. He urged the house to restructure these loans. He requested to take a sympathetic view of their situation as they will repay loans once mining activity starts and they have shown their intention by clearing their dues to a large extent. The representative of the association urged not to initiate recovery proceedings. Syndicate Bank's representative stated that the loans which were to be liquidated under the OTS scheme still have not been paid by them. Smt. Saloni Naravan, CGM, directed them to approach RBI to represent their case.



3DI

....

11. The following action points emerged in the meeting :

S. No.	Action points emerged in the Meeting	Action to be taken by	Time limit
1	Submission of data for the June, 2018 quarter	All Banks	31.07.2018
2	Opening of Financial Literacy Centre (FLC)	Corporation Bank	31.07.2018
3	Roadmap to be given for doubling of farmers income by 2022	All Banks	15.07.2018
4	Doubling of Farmers income by 2022 to be regular agenda in BLBC/DRC meeting	LDMs	No time limit specified
5	Review of Stand Up India as an agenda in BLBC/DRC meetings	LDMs	No time limit specified
6	Banks have to communicate connectivity issue to SLBC to take up with BSNL	All Banks	15.07.2018
7	Opening of a Bank Branch at Cavere Pirla village to be examined by all Banks	ALL Banks	15.05.2018

The meeting concluded with vote of thanks proposed by Shri Suyash Asthana, Dy. General Manager (B&O), State Bank of India, Panaji.

8

State Bank of India, Local Head Office, Mumbai Date : 04.07.2018 General Manager (NW II) SBI Mumbai LHO & Convener, SLBC, Goa

- br t



Present Position in respect of Action Points of last meeting

held on 01.06.2018

Sr. No	Action points	To be dealt by	Present Position
1	Submission of data for the quarter ending June, 2018.	All Banks	Following Banks have defaulted in submitting data for the quarter ended June, 2018: 1. Kotak Mahindra Bank Ltd. 2. Bandhan Bank Ltd.
2	Opening of Financial Literacy Centres (FLCs).	Corporation Bank,	Corporation Bank has opened FLC on 20.08.2018 at Ribandar, Goa.
3	Roadmap to be given for doubling of farmer's income by 2022	All Banks	Non of the Banks have submitted roadmap for doubling of farmer's income by 2022.
4	Doubling of farmer's income by 2022 to be a regular agenda in BLBC / DLRC meetings.	LDMs	This is included as a regular agenda in BLBC / DLRC meetings
5	Review of Stand Up India as an agenda in BLBC / DLRC meetings.	LDMs	This is included as a regular agenda in BLBC / DLRC meetings.
6	Banks have to communicate connectivity issue to SLBC to take up with BSNL	All Banks	Non of the Banks have communicated in writing about connectivity issue to SLBC so far.
7	Opening of a Bank branch at Cavere Pirla village to be examined by all Banks.	All Banks	Bank of India was directed to explore to provide facility of BC in the Cavrem Pirla Village, but unable to find any volunteer to start / take-up BC business.



Agenda No.2

Review of Financial Inclusion Initiatives, expansion of banking network and Financial Literacy

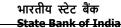
a. Status of Opening of Banking Outlets in unbanked villages. CBS enabled banking outlets at the unbanked rural centres (URCs)

SLBC has been following up with member banks in respect of opening of banking outlets. This matter is also being discussed in quarterly SLBC meetings as part of the agenda. Present status of opening of banking outlets of the 15 identified and allotted centres is as under. RBI has advised to allot another 11 villages to different banks, which are detailed form Sr. No. 16 to 26. We will entrust the job of allotment to respective LDMs, if approved during the discussion.

					.00.2010)					
								covered by	ł	allotted to
Sr. No.	District	Sub- District	Village	cov_by_all	Linked SSA village	populati on	BC	BANK	PO	BANK Name
1	North	Satari	Surla	Uncovered	DONGURLI- THANE	460	NO	NO	NO	SBI Thane
2	North	Satari	Satrem	Uncovered	SANVORDEM	176	NO	NO	NO	Central Bank of India, Valpoi
3	North	Satari	Caranzol	Uncovered	SANVORDEM	839	NO	NO	NO	Bank of India, Honda
4	South	Sanguem	Santona	Uncovered	SANVORDEM	1403	NO	NO	NO	Bank of India, Curchorem
5	South	Sanguem	Oxel	Uncovered	INHABITED	0	NO	NO	NO	No population in village
6	South	Sanguem	Dongurli	Uncovered	INHABITED	0	NO	NO	NO	No population in village
7	South	Sanguem	Dudal	Uncovered	BHATI	446	NO	NO	NO	HDFC, Sanguem
8	South	Sanguem	Maulinguem	Uncovered	BHATI	354	NO	NO	NO	HDFC, Sanguem
9	South	Sanguem	Potrem	Uncovered	BHATI	201	NO	NO	NO	HDFC, Sanguem
10	South	Sanguem	Cumbari	Uncovered	BHATI	283	NO	NO	NO	HDFC, Sanguem
11	South	Sanguem	Viliena	Uncovered	BHATI	540	NO	NO	NO	HDFC, Sanguem
12	South	Quepem	Molcopona	covered	MOLCORNEM	457	NO	SBI, Zambaulim	NO	SBI, Zambaulim
13	South	Quepem	Cazur	covered	CAOREM- PIRLA	510	NO	CBI, Rivona	NO	CBI, Rivona
14	South	Sanguem	Verlem	covered	NETORLIM	568	NO	BOB, Netravalli	NO	BOBa, Netravalli
15	South	Quepem	Mangal	covered	CAVOREM- PIRLA	296	NO	CBI, Rivona	NO	CBI, Rivona
16	South	Quepem	Caurem	Uncovered	CAOREM- PIRLA	920	NO	NO	NO	
17	South	Quepem	Pirla	Uncovered	CAOREM- PIRLA	474	NO	NO	NO	
18	North	Satari	Nagargaon	Uncovered		4000	NO	NO	NO	
19	North	Pernem	Alorna	Uncovered		2651	NO	NO	NO	
20	North	Pernem	Casne	Uncovered		319	NO	NO	NO	
21	North	Pernem	Porsacedem	Uncovered		675	NO	NO	NO	
22	North	Pernem	Casarvarnem	Uncovered		1382	NO	NO	NO	
23	North	Pernem	Chandel	Uncovered		1152	NO	NO	NO	
24	North	Pernem	Ozarim	Uncovered		1669	NO	NO	NO	
25	North	Pernem	Tuem	Uncovered		2751	NO	NO	NO	
26	North	Pernem	Warkhand	Uncovered		2208	NO	NO	NO	16

List of Uncovered Villages in Goa State (as on 30.06.2018)

Convener : State Bank of India



b. Review of operations of Business Correspondents – hurdles / issues involved.

STATE: GOA DETAILS OF BUSINSS CORRESPONDENCE / CUSTOMER SERVICE POINT (BC / CSP) AS ON June 2018

SR. No.	Name of the Bank	Active	Inactive	Total
1	STATE BANK OF INDIA	0	3	3
5	BANK OF INDIA	7	1	8
9	CORPORATION BANK	2	0	2
12	INDIAN OVERSEAS BANK	1	0	1
18	UNION BANK OF INDIA	4	5	9
21	IDBI BANK LTD.	1	1	2
	SUB TOTAL	15	10	25
22	AXIS BANK LTD.	10	0	10
	SUB TOTAL	10	0	10
50	APNA SAHAKARI BANK LTD.	1	0	1
	SUB TOTAL	1	0	1
	GRAND TOTAL	26	10	36

Hurdles / Issues of CSP / Bank Mitras:

The main issues of CSP / Bank Mitras are very low commission paid, due to which attrition rate of BC / Bank Mitra is very high & secondly connectivity issue in hilly / remote areas of the State

c. Progress in increasing digital modes of payment in the State, provision of continuous connectivity with sufficient bandwidth, resolving connectivity options (Bharat Net, VSAT, etc.) installation of ATMs and POS machines and status of implementation of e-receipts & e-payments in the State.

Normally customer can operate his single account linked with Aadhaar number through AEPS application. There are connectivity issues at various BC locations and need to be taken care. Most of the Banks has deployed VSAT in such locations and for installation of VSAT Banks are receiving funds from Financial Inclusion Fund of NABARD.

	Digital tra	nsactions as on 30.06.2018	
Name of the Bank	No. Of Total Transactions During Quarter (A)	No. Of Digital Transactions During Quarter (B)	% OF B TO A
STATE BANK OF INDIA	12,42,822	6,70,461	53.95
BANK OF BARODA	9,33,743	5,31,301	56.90
UCO BANK	35,150	11,250	32.00
UNITED BANK OF INDIA	3,35,770	2,43,804	72.61
VIJAYA BANK	1,100	1,600	0
SUB TOTAL	25,48,585	14,58,416	57.22
CATHOLIC SYRIAN BANK LTD.	8,044	3,911	48.62
FEDERAL BANK LTD.	130	123	94.65
SUB TOTAL	8,174	4,034	49.35
GOA STATE CO-OP BANK LTD.	14,60,741	81945	5.61
GOA URBAN CO-OP BANK LTD.	7,85,726	1,11,640	14.2
TJSB SAHAKARI BANK LTD.	148	6	4.05
SUB TOTAL	22,46,615	1,93,591	8.61
GRAND TOTAL	48,03,374	16,56,041	34.48
	STATE BANK OF INDIA BANK OF BARODA UCO BANK UNITED BANK OF INDIA VIJAYA BANK SUB TOTAL CATHOLIC SYRIAN BANK LTD. FEDERAL BANK LTD. SUB TOTAL GOA STATE CO-OP BANK LTD. GOA URBAN CO-OP BANK LTD. TJSB SAHAKARI BANK LTD. SUB TOTAL	Name of the BankNo. Of Total Transactions During Quarter (A)STATE BANK OF INDIA12,42,822BANK OF BARODA9,33,743UCO BANK35,150UNITED BANK OF INDIA3,35,770VIJAYA BANK1,100SUB TOTAL25,48,585CATHOLIC SYRIAN BANK LTD.8,044FEDERAL BANK LTD.130SUB TOTAL8,174GOA STATE CO-OP BANK LTD.14,60,741GOA URBAN CO-OP BANK LTD.7,85,726TJSB SAHAKARI BANK LTD.148SUB TOTAL22,46,615	No. Of Total Transactions During Quarter (A) Transactions During Quarter (B) STATE BANK OF INDIA 12,42,822 6,70,461 BANK OF BARODA 9,33,743 5,31,301 UCO BANK 35,150 11,250 UNITED BANK OF INDIA 3,35,770 2,43,804 VIJAYA BANK 1,100 1,600 SUB TOTAL 25,48,585 14,58,416 CATHOLIC SYRIAN BANK LTD. 8,044 3,911 FEDERAL BANK LTD. 130 123 SUB TOTAL 8,174 4,034 GOA STATE CO-OP BANK LTD. 14,60,741 81945 GOA URBAN CO-OP BANK LTD. 7,85,726 1,11,640 TJSB SAHAKARI BANK LTD. 148 6 SUB TOTAL 22,46,615 1,93,591

Digital Transactions As On June 2018

d. Status of rollout of Direct Benefit Transfer in the State, Aadhaar Seeding & Authentication.

Now DBT has been rollout successfully in all the districts of the State. All the subsidies are credited to beneficiaries accounts in the Goa State.

Aadhaar Seeding and Aadhaar Authentication is an ongoing process. At present all accounts are opened with e-KYC hence Aadhaar seeding as well as Aadhaar authentication process is completed simultaneously. There are 36 Aadhaar Enrolment Centres are functioning in the Various Banks branches in the State.

Sr. No	Registrar Name	No of Centres
1	HDFC Bank Limited	6
2	Bank of India	4
3	State Bank of India	3
4	Axis Bank Ltd	2
5	Bandhan Bank Ltd	2
6	Bank of Baroda	2
7	ICICI Bank Limited	2
8	Union Bank Of India	2
9	Karnataka Bank	2
10	Kotak Mahindra Bank	2
11	RBL Bank Limited	1
12	IDBI Bank Ltd	1
13	Syndicate Bank	1
14	Oriental Bank of Commerce	1
15	Canara Bank	1
16	Indusind Bank	1
17	UCO BANK	1
18	Bank of Maharashtra	1
19	YES Bank Limited	1
	TOTAL	36

List Of Aadhaar Enrolment Centres As on 30.06.2018

e. Review of inclusion of Financial Education in the school Curriculum, Financial Literacy initiatives by Banks (Particularly Digital Financial Literacy)

The data forwarded by the two FLCs (North and South) in Goa for the last four quarters is given below :

	Sep-17		Dec-17			Mar-18			Jun-18			
	Special Ca		ecial Camps		Special Camps		Special Camps		Sp	ecial Cam	ps	
	Target	Camps	Deficit	Target	Camps	Deficit	Target	Camps	Deficit	Target	Camps	Deficit
North	6	-	-6	6	-	-6	6	7	+1	6	2	-4
South	6	-	-6	6	2	-4	6	1	-5	6	5	-1

		Sep-17		Dec-17				Mar-18		Jun-18		
	Targe	et Specific Camps		Target Specific C		Camps	mps Target Specific Camps		Target	Specific (Camps	
	Target	Camps	Deficit	Target	Camps	Deficit	Target	Camps	Deficit	Target	Camps	Deficit
North	15	4	-11	15	4	-11	15	15	-	15	5	-10
South	15	-	-15	15	5	-10	15	7	-8	15	10	-5

Please ensure that the FLCs adhere to the target as prescribed vide CO Circular FIDD. FLC. BC. No : 22/ 12. 01. 018 / 2016 – 17 dated March 02, 2017.

Education Department, Government of Goa is requested to explore the possibility of including Financial Education in school curriculum.

Impact of Financial Literacy Programme

Awareness:

Financial Literacy Programmes will create awareness among financially excluded rural and urban people on various financial products and services which will include investment, online banking, Banking transactions, various Banking schemes and other Financial Verticals available from the formal financial sector.

Recognize Frauds:

Seniors / Rural people are one of the most popular groups to be targeted by fraudulent schemes. These tactics are easy to believe & often cause older adults / rural people to put their trust in fraudulent people or programme. So by being financially literate they can stop being a victim of such fraudulent practices.

Secured Future:

Providing financial counselling services on responsible borrowing, proactive and early savings, and offering debt counselling to individuals who are indebted to formal and / or informal financial sectors. Once the people understands the importance of the wealth, they will start proper management and use in case of need.

Digital Banking :

This will connect as many as people with online banking thus saving time and facilitating smooth financial transactions. Digital Banking will help in achieving goals of Digital India in Banking Sector.

f. Creating awareness about various schemes, subsidies, facilities e.g. Crop insurance, renewable energy

1. Crop Insurance

PMFBY (Pradhan Mantri Fasal Bima Yojana)

i) Objectives:

- To Provide insurance coverage and financial support to the farmers, in the event of failure of any of the notified crop, as a result of natural calamities, pests and diseases.
- To stabilise the income of farmers to ensure their continuance in farming.
- To encourage farmers to adopt innovative and modern agricultural practices.
- To ensure flow of credit to the agriculture sector.

ii) Implementing Agency:

The Scheme is being implemented through a multi-agency framework by selected insurance companies under the overall guidance & control of the Department of Agriculture, Cooperation & Farmers Welfare (DAC&FW), Ministry of Agriculture & Farmers Welfare (MoA&FW), Government of India and the concerned State in coordination with various other agencies, viz. Financial institutions like Commercial Banks, Co-operative Banks, Regional Rural Banks and their regulatory bodies, Government Departments viz. Agriculture, Co-operation, Horticulture, Statistics, Revenue, Information / Science & Technology, Panchayat Raj etc.

iii) The highlights of this scheme are as under:

There is a uniform premium of only 2% to be paid by the farmers for all Kharif crops and 1.5% for all Rabi crops. In case of annual commercial and horticultural crops, the premium to be paid by the farmers is only 5%. The premium rates to be paid by farmers are very low and balance premium will be paid by the Government to provide full insured amount to the farmers against crop loss on account of natural calamities.

2. Renewable Energy:

In view of the paramount importance of power generation from the renewable energy sources, the Govt. Of India has declared a target of 175 GW capacity of installation of renewable power projects in the country by the year 2022.

2.1 Solar Power:

Development of Solar Parks and Ultra Mega Power Projects:

The National Solar Mission was launched on the 11th January, 2010 by the Prime Minister. The Mission has set the ambitious target of deploying 100,000 MW of grid connected solar power by 2022 is aimed at reducing the cost of solar power generation in the country.

2.2 Wave Power:

Sea waves are the result of transfer of mechanical energy of wind to wave energy. The wave quality varies for different periods and seasons. It is possible to have a realistic formula to calculate he overall wave energy potential. A general study of the wave nature has shown that there is potential of 40,000 MW along the Indian coast.

g. Status of Financial Inclusion in the State of Goa

1. Pradhan Mantri Jan Dhan Yojana (PMJDY):

The scheme has been implemented in Goa State and was a great success as all the banks in the state has been participated in the scheme wholeheartedly. The State has been covered for the purpose of opening of accounts of at least one member per family. However, the process of opening of accounts continues for left over families if any.

It is important to issue all the balance number of RuPay cards on top priority basis. Similarly, it is important to spread awareness about use of RuPay cards at least once in every 90 days by each account holder, so that he continues to get the benefit of accident insurance. A camp mode approach may be adopted for the same.

Priority to be given for converting '0' balance accounts i.e. 17173 accounts.

All Banks are requested to ensure that all their Bank Mitras / CSPs are equipped with latest RuPay Card enabled Micro ATMs (POS machines). Representative of Banks may visit the Bank Mitras and carry out transactions using their own RuPay cards to ensure smooth working of the entire process.

It is also important to seed the accounts with Aadhaar numbers as it will prove beneficial to the customers for Direct Benefit Transfer under various Government schemes including LPS subsidy.

		A	<u>S ON 3</u>	0.06.2018	8	(Rs. In Lacs)			
S.No	Banks	Rural A/C	Urban A/C	Total A/C	Total Deposit	Zero Balance Account	Rupay Card Issued	Aadhaar Seeded	
1	State Bank of India	3472	7834	11306	27.78	1629	8033	6330	
2	Allahabad Bank	1450	0	1450	2.19	92	1320	1400	
3	Andhra Bank	476	0	476	1.11	86	392	340	
4	Bank of Baroda	5955	5555	11510	87.14	289	10595	9883	
5	Bank of India	6824	15067	21891	137.51	2564	20775	18694	
6	Bank of Maharashtra	1294	0	1294	6.37	213	839	1121	
7	Canara Bank	25560	0	25560	124.81	3238	16640	19930	
8	Central Bank of India	10465	0	10465	44.29	359	7755	8775	
9	Corporation Bank	11104	6738	17842	151.39	1927	16277	12911	
10	Dena Bank	4977	0	4977	19.33	489	3824	3638	
11	IDBI Bank Ltd.	2205	0	2205	7.51	269	1895	1720	
12	Indian Bank	2672	1	2673	4.45	500	2281	2125	
13	Indian Overseas Bank	1216	3388	4604	15.09	786	4518	3473	
14	Oriental Bank of Commerce	6477	0	6477	61.38	459	6345	3252	
15	Punjab National Bank	1480	0	1480	4.56	56	1470	1140	
16	Syndicate Bank	4843	0	4843	33.19	645	4426	4200	
17	UCO Bank	651	802	1453	8.16	99	974	1205	
18	Union Bank of India	6651	0	6651	13.75	1754	2135	5907	
19	United Bank of India	1690	2356	4046	49.40	601	1829	3570	
20	Vijaya Bank	2005	0	2005	6.70	56	2005	1289	
21	Punjab & Sind Bank	242	0	242	1.26	0	241	232	
	PUBLIC SECTOR BANKS	101709	41741	143450	807.38	16111	114569	111135	
22	Axis Bank Ltd	243	264	507	1.62	119	466	309	
23	Federal Bank Ltd	572	0	572	3.56	90	489	388	
24	HDFC Bank Ltd	1217	904	2121	8.13	544	2121	1429	
25	ICICI Bank Ltd	65	185	250	1.87	88	250	50	
26	IndusInd Bank Ltd	253	427	680	0.86	94	640	581	
27	Jammu & Kashmir Bank Ltd	20	0	20	0.00	9	23	9	
28	Karur Vysya Bank	0	4	4	0.00	0	4	3	
29	Kotak Mahindra Bank Ltd	61	0	61	0.07	19	60	34	
30	South Indian Bank Ltd	0	69	69	0.73	11	33	45	
31	Yes Bank Ltd	1	0	1	0.00	0	1	0	
32	RBL Bank Ltd	457	0	457	0.21	88	455	286	
	PRIVATE BANKS	2889	1853	4742	17.05	1062	4542	3134	
		104598	43594	148192	824.43	17173	119111	114269	

SLBC GOA : CONVENER BANK - STATE BANK OF INDIA GOA STATE : PRADHAN MANTRI JAN DHAN YOJANA (PMJDY)

• SBI

2. Pradhan Mantri Jeevan Jyoti Beema Yojana (PMJJBY) & Pradhan Mantri Suraksha Beema Yojana (PMSBY)

Pradhan Mantri Jeevan Jyoti Beema Yojana offers Life Insurance coverage of Rs.2 lac for any savings bank holders in the age group of 18-50 years on payment of just Rs.330/- per year. This scheme is offered through LIC of India or other Life Insurance companies that offer life insurance on similar terms.

SLBC GOA : CONVENER BANK - STATE BANK OF INDIA GOA STATE : PRADHAN MANTRI JEEVAN JYOTI BIMA YOJANA (PMSBY)

SR. **PMJJBY** Name of the Bank No. SUBSCRIBERS 10105 1 STATE BANK OF INDIA 2 ALLAHABAD BANK 21 3 21 ANDHRA BANK 4 **BANK OF BARODA** 26 5 BANK OF MAHARASHTRA 2886 6 CANARA BANK 818 7 CENTRAL BANK OF INDIA 4056 8 DENA BANK 825 9 INDIAN BANK 912 10 INDIAN OVERSEAS BANK 5212 11 ORIENTAL BANK OF COMMERCE 1325 PUNJAB NATIONAL BANK 12 3 13 UCO BANK 66 14 UNION BANK OF INDIA 3196 15 UNITED BANK OF INDIA 491 16 VIJAYA BANK 283 17 IDBI BANK LTD. 18 **SUB TOTAL** 30264 18 AXIS BANK LTD. 771 69 19 DCB BANK LIMITED 27 20 FEDERAL BANK LTD. 21 HDFC BANK LTD. 36 1279 22 ICICI BANK LTD 23 INDUSIND BANK LTD. 36 24 KARNATAKA BANK LTD. 446 25 **RBL BANK LTD.** 395 26 SOUTH INDIAN BANK LTD. 169 3228 SUB TOTAL 27 CITIZEN CO-OP BANK LTD, 59 28 GOA STATE CO-OP BANK LTD. 4060 29 GOA URBAN CO-OP BANK LTD. 484 30 MADGAON URBAN CO-OP BANK LTD. 365 31 MAPUSA URBAN CO-OP BANK LTD. 212 **SUB TOTAL** 5180 **GRAND TOTAL** 38672

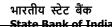
AS ON 30.06.2018

Pradhan Mantri Suraksha Beema Yojana is designed to provide insurance coverage in case of accidental death or disability. It provides insurance coverage of Rs.2 lac for individuals on payment of just Rs.12/- per year. This scheme can benefit all the savings bank account holders in the age group of 18-70 years. Public sector general insurance companies or other general insurance companies that offer insurance coverage to individuals on similar terms would offer and administer this scheme. The scheme is delivered through banks including Regional Rural Banks as well as Cooperative Banks.

SLBC GOA : CONVENER BANK - STATE BANK OF INDIA GOA STATE : PRADHAN MANTRI SURAKSHA BIMA YOJANA (PMSBY)

AS ON 30.06.2018

SR.		PMSBY SUBSCRIBERS
No.	Name of the Bank	
1	STATE BANK OF INDIA	14914
2	Allahabad Bank	26
3	ANDHRA BANK	66
4	BANK OF BARODA	73
5	BANK OF MAHARASHTRA	2580
6	CANARA BANK	1183
7	CENTRAL BANK OF INDIA	8400
8	DENA BANK	1728
9	INDIAN BANK	1951
10	INDIAN OVERSEAS BANK	8003
11	ORIENTAL BANK OF COMMERCE	5720
12	PUNJAB NATIONAL BANK	4
13	UCO BANK	155
14	UNION BANK OF INDIA	6032
15	UNITED BANK OF INDIA	929
16	VIJAYA BANK	270
17	IDBI BANK LTD.	167
	SUB TOTAL	52201
18	AXIS BANK LTD.	1966
19	DCB BANK LIMITED	116
20	FEDERAL BANK LTD.	59
21	HDFC BANK LTD.	45
22	ICICI BANK LTD	2190
23	INDUSIND BANK LTD.	1128
24	KARNATAKA BANK LTD.	627
25	RBL BANK LTD.	521
26	SOUTH INDIAN BANK LTD.	377
	SUB TOTAL	7029
27	CITIZEN CO-OP BANK LTD,	113
28	GOA STATE CO-OP BANK LTD.	5
29	GOA URBAN CO-OP BANK LTD.	1935
30	MADGAON URBAN CO-OP BANK LTD.	940
31	MAPUSA URBAN CO-OP BANK LTD.	1393
32	WOMEN CO-OP BANK LTD.	39
	SUB TOTAL	11483
	GRAND TOTAL	70684



Agenda No.3

Review of Credit Disbursements by Banks

a. Achievement under ACP of the State, Priority Sector Lending

3.1 The comparative position of Annual Credit Plan for the year 2017-18 & 2018-19

			(Rs.	In crores)
	Achievement under ACP	% Ach. 30.06.2017	Achievement under ACP	% Ach
Activity	2017-18 Up		2018-19 Up to	30.06.2018
	to 30.06.2017		30.06.2018	
Crop Loans	62.57	56.90	88.92	80.68
Agri. Term Loan	115.58	97.69	133.51	117.21
Agri. Infra.	8.95	66.44	10.51	90.29
Allied Activities	83.10	776.00	34.10	333.98
AGRI. total	270.20	107.03	267.04	108.57
MSME	658.58	71.48	1151.34	97.89
Export Credit	8.21	5.97	6.35	5.45
Education	19.67	19.38	16.80	17.79
Housing	316.69	97.62	227.39	78.71
Renewable Energy	0.03	1.57	2.61	183.80
Others	32.08	180.94	23.03	92.56
Social Infrastructure	2.55	10.94	0.00	0.00
Total	1308.01	73.50	1694.57	86.26

3.02 Sector wise achievement of advances: Position as on 30.06.2018

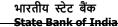
i) The **Crop Loan** disbursement during the quarter June 2018 was Rs.88.92 crs as against the target of Rs.110.21 crs i.e. 80.68% achievement. The performance under Crop loans is increased by Rs.26.35 crs i.e. from Rs.62.57 crs as on 30.06.2017.

ii) The **Agri. Term Loan** disbursement during quarter June 2018 was Rs.133.51 crs as against the target of Rs.113.90 crs i.e. 117.21% achievement. The performance under Agri. Term loans is increased by Rs.17.94 crs i.e. from Rs.115.58 crs as on 30.06.2017.

iii) The disbursement of loan to **Agriculture Sector** during the quarter June 2018 was Rs.267.05 crs as against the target of Rs.245.96 crs i.e.108.57% achievement. The performance under Agriculture sector is decreased by Rs.3.15 crs i.e. from Rs.270.20 crs as on 30.06.2017.

iv) The disbursement of loan to **MSME** during the quarter June 2018 was Rs.1,151.34 crs as against the target of Rs.1,176.14 crs i.e. 97.89% achievement. The performance under loan to Industries is increased by Rs.492.76 crs i.e. from Rs.658.58 crs as on 30.06.2017.

v) The overall achievement under **ACP 2018-19** during the quarter June 2018 was Rs.1,694.57 crs as against the target of Rs.1,967.35 crs i.e. 86.26% achievement. The achievement is higher by Rs.386.56 crs i.e. from Rs.1308.01 crs as on 30.06.2017.





3.03	Review of Performance under ACP 2018-19:	
------	--	--

Activity	Annual Credit Plan 2018-19 (Targets up to 30.06.2018)	Achievement up to 30.06.2018	% Achievement	
Crop Loans	110.21	88.92	80.68	
Agri Term Loan	113.90	133.51	117.21	
Sub Total Agri	224.11	222.43	99.25	
Agricultural Infra.	11.64	10.51	90.29	
Ancillary Activities	10.21	34.10	333.98	
Credit Potential for Agriculture	245.96	267.04	108.57	
MSME	1176.14	1151.34	97.89	
Export Credit	116.41	6.35	5.45	
Education	94.41	16.80	17.79	
Housing	288.91	227.39	78.71	
Renewable Energy	1.42	2.61	183.80	
Others	24.88	23.03	92.56	
Social Infrastructure	16.22	0.00	0.00	
Total	1964.35	1694.56	86.26	

(Detailed reports attached as Annexure 3.3.1 to Annexure 3.3.5)

Reserve Bank of India, vide communication dated 30.05.2018 on Lead Bank Scheme – Strengthening of MIS has informed as under:

It has been decided that bank loans to Micro, Small and Medium Enterprises (Services) engaged in providing services as defined in terms of investment in equipment under MSME Act 2006, shall qualify under Priority sector without any credit cap. Accordingly, the applicable loan limits per borrower, to Micro, Small Enterprises (Rs.5 crore) and Medium Enterprises (Rs.10 crore) under the MSMEs sector (Services) for classification under Priority Sector has been removed.

भारतीय स्टेट बैंक

SBI

•

State Bank of India

SLBC GOA : CONVENOR BANK-STATE BANK OF INDIA **GOA STATE**

Annexure 3.3.1

SUMMARY STATEMENT SHOWING INSTITUTION-WISE AND SECTOR WISE PERFORMANCE UNDER ACP FOR THE QUARTER ENDED June 2018

(Amount in Crores)

No. 1 2 3 4 5 6 7 8 9 10 11 12 13 14 15 16 17	Name of the Bank STATE BANK OF INDIA ALLAHABAD BANK ANDHRA BANK BANK OF BARODA BANK OF BARODA BANK OF INDIA BANK OF MAHARASHTRA CANARA BANK CENTRAL BANK OF INDIA CORPORATION BANK DENA BANK INDIAN BANK INDIAN OVERSEAS BANK ORIENTAL BANK OF COMMERCE PUNJAB & SIND BANK PUNJAB NATIONAL BANK	C 68.24 0.00 17.28 34.81 3.51 37.49 21.74 40.93 4.70 0.85 19.26 0.25	CROP P 10.98 0.00 0.25 0.13 0.00 1.23 19.70 0.57 0.06 0.26	% 16.09 0.00 1.45 0.36 0.00 3.27 90.60 1.40	C 57.35 0.00 22.35 46.17 4.03 43.45 26.10	GRI TERM P 13.73 0.00 0.00 3.88 22.08 0.45 35.12	23.94 0.00 0.00 17.37 47.83 11.23 80.82	C 125.59 0.00 39.63 80.98 7.54	UB TOTAL P 24.71 0.00 0.00 4.13 22.21 0.45	% 19.68 0.00 0.00 10.43 27.42
2 3 4 5 6 7 8 9 10 11 12 13 14 15 16	ALLAHABAD BANK ANDHRA BANK BANK OF BARODA BANK OF INDIA BANK OF MAHARASHTRA CANARA BANK CENTRAL BANK OF INDIA CORPORATION BANK DENA BANK INDIAN BANK INDIAN OVERSEAS BANK ORIENTAL BANK OF COMMERCE PUNJAB & SIND BANK	68.24 0.00 17.28 34.81 3.51 37.49 21.74 40.93 4.70 0.85 19.26	10.98 0.00 0.25 0.13 0.00 1.23 19.70 0.57 0.06	16.09 0.00 1.45 0.36 0.00 3.27 90.60	57.35 0.00 0.00 22.35 46.17 4.03 43.45	13.73 0.00 0.00 3.88 22.08 0.45	0.00 0.00 17.37 47.83 11.23	125.59 0.00 0.00 39.63 80.98 7.54	24.71 0.00 0.00 4.13 22.21	19.68 0.00 0.00 10.43 27.42
2 3 4 5 6 7 8 9 10 11 12 13 14 15 16	ALLAHABAD BANK ANDHRA BANK BANK OF BARODA BANK OF INDIA BANK OF MAHARASHTRA CANARA BANK CENTRAL BANK OF INDIA CORPORATION BANK DENA BANK INDIAN BANK INDIAN OVERSEAS BANK ORIENTAL BANK OF COMMERCE PUNJAB & SIND BANK	0.00 0.00 17.28 34.81 3.51 37.49 21.74 40.93 4.70 0.85 19.26	0.00 0.25 0.13 0.00 1.23 19.70 0.57 0.06	0.00 0.00 1.45 0.36 0.00 3.27 90.60	0.00 0.00 22.35 46.17 4.03 43.45	0.00 0.00 3.88 22.08 0.45	0.00 0.00 17.37 47.83 11.23	0.00 0.00 39.63 80.98 7.54	0.00 0.00 4.13 22.21	0.00 0.00 10.43 27.42
3 4 5 6 7 8 9 10 11 12 13 14 15 16	ANDHRA BANK BANK OF BARODA BANK OF INDIA BANK OF MAHARASHTRA CANARA BANK CENTRAL BANK OF INDIA CORPORATION BANK DENA BANK INDIAN BANK INDIAN OVERSEAS BANK ORIENTAL BANK OF COMMERCE PUNJAB & SIND BANK	0.00 17.28 34.81 3.51 37.49 21.74 40.93 4.70 0.85 19.26	0.00 0.25 0.13 0.00 1.23 19.70 0.57 0.06	0.00 1.45 0.36 0.00 3.27 90.60	0.00 22.35 46.17 4.03 43.45	0.00 3.88 22.08 0.45	0.00 17.37 47.83 11.23	0.00 39.63 80.98 7.54	0.00 4.13 22.21	0.00 10.43 27.42
4 5 6 7 8 9 10 11 12 13 14 15 16	BANK OF BARODA BANK OF INDIA BANK OF MAHARASHTRA CANARA BANK CENTRAL BANK OF INDIA CORPORATION BANK DENA BANK INDIAN BANK INDIAN OVERSEAS BANK ORIENTAL BANK OF COMMERCE PUNJAB & SIND BANK	17.28 34.81 3.51 21.74 40.93 4.70 0.85 19.26	0.25 0.13 0.00 1.23 19.70 0.57 0.06	1.45 0.36 0.00 3.27 90.60	22.35 46.17 4.03 43.45	3.88 22.08 0.45	17.37 47.83 11.23	39.63 80.98 7.54	4.13 22.21	10.43 27.42
5 6 7 8 9 10 11 12 13 14 14 15 16	BANK OF INDIA BANK OF MAHARASHTRA CANARA BANK CENTRAL BANK OF INDIA CORPORATION BANK DENA BANK INDIAN BANK INDIAN OVERSEAS BANK ORIENTAL BANK OF COMMERCE PUNJAB & SIND BANK	34.81 3.51 37.49 21.74 40.93 4.70 0.85 19.26	0.13 0.00 1.23 19.70 0.57 0.06	0.36 0.00 3.27 90.60	46.17 4.03 43.45	22.08 0.45	47.83 11.23	80.98 7.54	22.21	27.42
6 7 8 9 10 11 12 13 14 15 16	BANK OF MAHARASHTRA CANARA BANK CENTRAL BANK OF INDIA CORPORATION BANK DENA BANK INDIAN BANK INDIAN OVERSEAS BANK ORIENTAL BANK OF COMMERCE PUNJAB & SIND BANK	3.51 37.49 21.74 40.93 4.70 0.85 19.26	0.00 1.23 19.70 0.57 0.06	0.00 3.27 90.60	4.03 43.45	0.45	11.23	7.54		
7 8 9 10 11 12 13 14 15 16	CANARA BANK CENTRAL BANK OF INDIA CORPORATION BANK DENA BANK INDIAN BANK INDIAN OVERSEAS BANK ORIENTAL BANK OF COMMERCE PUNJAB & SIND BANK	37.49 21.74 40.93 4.70 0.85 19.26	1.23 19.70 0.57 0.06	3.27 90.60	43.45				0.45	
8 9 10 11 12 13 14 15 16	CENTRAL BANK OF INDIA CORPORATION BANK DENA BANK INDIAN BANK INDIAN OVERSEAS BANK ORIENTAL BANK OF COMMERCE PUNJAB & SIND BANK	21.74 40.93 4.70 0.85 19.26	19.70 0.57 0.06	90.60		55.1Z			36.34	6.01 44.90
9 10 11 12 13 14 15 16	CORPORATION BANK DENA BANK INDIAN BANK INDIAN OVERSEAS BANK ORIENTAL BANK OF COMMERCE PUNJAB & SIND BANK	40.93 4.70 0.85 19.26	0.57 0.06			10.75	41.20	80.95 47.84	30.45	63.65
10 11 12 13 14 15 16	DENA BANK INDIAN BANK INDIAN OVERSEAS BANK ORIENTAL BANK OF COMMERCE PUNJAB & SIND BANK	4.70 0.85 19.26	0.06		46.39	13.45	29.00	87.32	14.03	16.06
11 12 13 14 15 16	INDIAN BANK INDIAN OVERSEAS BANK ORIENTAL BANK OF COMMERCE PUNJAB & SIND BANK	0.85 19.26		1.10	4.70	0.15	3.24	9.40	0.21	2.25
12 13 14 15 16	INDIAN OVERSEAS BANK ORIENTAL BANK OF COMMERCE PUNJAB & SIND BANK	19.26	0.00	0.00	0.80	0.00	0.00	1.65	0.21	0.00
13 14 15 16	ORIENTAL BANK OF COMMERCE PUNJAB & SIND BANK		4.32	22.42	9.56	1.27	13.26	28.82	5.58	19.38
14 15 16	PUNJAB & SIND BANK	11 /5	0.00	0.00	0.25	0.00	0.00	0.50	0.00	0.00
15 16		0.25	0.00	0.00	0.25	0.00	0.00	0.00	0.00	0.00
16		2.20	0.00	0.00	2.10	0.00	0.00	4.30	0.00	0.00
	SYNDICATE BANK	13.52	6.72	49.70	19.06	2.86	15.02	32.58	9.58	29.41
	UCO BANK	1.60	0.00	0.00	15.60	0.00	0.00	3.21	0.00	0.00
18	UNION BANK OF INDIA	18.86	5.70	30.22	21.45	0.61	2.86	40.32	6.31	15.66
10	UNITED BANK OF INDIA	0.65	0.00	0.00	0.68	0.01	0.81	1.33	0.01	0.41
20	VIJAYA BANK	13.99	2.64	18.84	1.84	0.00	0.00	15.83	2.64	16.65
21	IDBI BANK LTD.	1.80	1.21	67.44	1.78	0.00	0.00	3.58	1.21	33.94
	SUB TOTAL	301.68	53.50	17.73	309.66	104.37	33.70	611.34	157.87	25.82
22	AXIS BANK LTD.	2.35	0.00	0.00	2.85	0.00	0.00	5.20	0.00	0.00
23	CATHOLIC SYRIAN BANK LTD.	0.35	0.00	0.00	0.34	0.48	139.76	0.69	0.48	68.87
24	DCB BANK LIMITED	0.35	0.00	0.00	0.35	0.00	0.00	0.70	0.00	0.00
25	DHANALAXMI BANK LTD.	0.00	0.00	0.00	0.00	0.00	0.00	0.00	0.00	0.00
26	FEDERAL BANK LTD.	1.20	2.12	176.25	1.40	0.00	0.00	2.60	2.12	81.22
27	HDFC BANK LTD.	34.00	0.25	0.72	33.96	4.48	13.20	67.96	4.73	6.96
28	ICICI BANK LTD	13.84	0.35	2.50	14.18	12.84	90.56	28.02	13.19	47.07
29	INDUSIND BANK LTD.	0.00	0.00	0.00	0.00	1.24	0.00	0.00	1.24	0.00
30	JAMMU & KASHMIR BANK LTD.	0.25	0.00	0.00	0.25	0.00	0.00	0.50	0.00	0.00
31	KARNATAKA BANK LTD.	1.50	0.00	0.00	1.58	0.66	42.06	3.08	0.66	21.58
32	Karur Vysya Bank Ltd	0.00	0.00	0.00	0.00	0.42	0.00	0.00	0.42	0.00
33	KOTAK MAHINDRA BANK LTD.	0.00	0.00	0.00	0.00	0.00	0.00	0.00	0.00	0.00
34	RBL BANK LTD.	7.10	11.59	163.26	7.79	1.46	18.77	14.89	13.05	87.69
35	SOUTH INDIAN BANK LTD.	1.00	0.00	0.00	0.95	0.00	0.00	1.95	0.00	0.00
36	YES BANK LTD.	0.00	0.00	0.00	0.00	0.00	0.00	0.00	0.00	0.00
37	BANDHAN BANK	0.00	0.00	0.00	0.00	0.00	0.00	0.00	0.00	0.00
	SUB TOTAL	61.93	14.30	23.09	63.65	21.58	33.91	125.59	35.88	28.57
38	BICHOLIM URBAN CO-OP BANK L	2.40	0.00	0.00	2.40	0.00	0.00	4.80	0.00	0.00
39	CITIZEN CO-OP BANK LTD,	0.00	0.00	0.00	0.00	0.00	0.00	0.00	0.00	0.00
40	GOA STATE CO-OP BANK LTD.	60.03	21.12	35.19	65.01	7.56	11.63	125.04	28.68	22.94
41	GOA URBAN CO-OP BANK LTD.	2.92	0.00	0.00	2.35	0.00	0.00	5.27	0.00	0.00
42	KONKAN MERCANTILE CO-OP BK	0.50	0.00	0.00	0.55	0.00	0.00	1.05	0.00	0.00
43	MADGAON URBAN CO-OP BANK LTD.	1.50	0.00	0.00	1.55	0.00	0.00	3.05	0.00	0.00
44	MAPUSA URBAN CO-OP BANK LT	1.10	0.00	0.00	1.42	0.00	0.00	2.52	0.00	0.00
45	NKGSB CO-OP BANK LTD.	1.09	0.00	0.00	1.10	0.00	0.00	2.18	0.00	0.00
46	PMC BANK LTD.	1.50	0.00	0.00	1.49	0.00	0.00	2.99	0.00	0.00
47	SARASWAT CO-OP BANK LTD.	2.25	0.00	0.00	2.30	0.00	0.00	4.55	0.00	0.00
48	SHAMRAO VITHAL CO-OP BANK LT	0.50	0.00	0.00	0.49	0.00	0.00	0.99	0.00	0.00
49	TJSB SAHAKARI BANK LTD.	1.30	0.00	0.00	1.35	0.00	0.00	2.65	0.00	0.00
50	APNA SAHAKARI BANK LTD.	0.00	0.00	0.00	0.00	0.00	0.00	0.00	0.00	0.00
51	WOMEN CO-OP BANK LTD.	1.40	0.00	0.00	1.50	0.00	0.00	2.90	0.00	0.00
52	WONEN CO-OF DANK ETD.	0.50	0.00	0.00	0.50	0.00	0.00	1.00	0.00	0.00
53	GP PARSIK SAHAKARI BANK LTD.				0.50	0.00	0.00	1.00	0.00	5.00
		0.24	0.00	0.00	0.28	0.00	0.00	0.52	0.00	0.00
	GP PARSIK SAHAKARI BANK LTD.	0.24 77.22	0.00 21.12							



भारतीय स्टेट बैंक State Bank of India

SBL

Annexure 3.3.2

SLBC GOA : CONVENOR BANK-STATE BANK OF INDIA GOA STATE SUMMARY STATEMENT SHOWING INSTITUTION-WISE AND SECTOR WISE PERFORMANCE UNDER ACP FOR THE QUARTER

SUMMART STATEMENT SHOWING INSTITUTION	-WISE AND SECTOR WISE PERFOR	MANCE UNDER ACP FUR THE QUART
	ENDED June 2010	(Amount in Cros

SR. No.	Name of the Bank		ENDED J	<u>lune 2018</u> RA		ANCILLAF		CRED FOR AC +A +/	<u>mount in</u> IT POTEN GRI (SUB AGRI INFI ANCILLAR CTIVITIES	ITIAL TOTAL RA RY
110.	Name of the Bank	-								5)
		С	Р	%	С	Р	%	С	Р	%
1	STATE BANK OF INDIA	5.20	0.04	0.77	4.92	6.28	127.63	135.70	31.03	22.87
2	ALLAHABAD BANK	0.00	0.00	0.00	0.00	0.00	0.00	0.00	0.00	0.00
3	ANDHRA BANK	0.00	0.00	0.00	0.00	0.00	0.00	0.00	0.00	0.00
4	BANK OF BARODA	2.72	0.00	0.00	1.87	0.00	0.00	44.21	4.13	9.34
5	BANK OF INDIA	4.42	0.00	0.00	3.33	0.00	0.00	88.73	22.21	25.03
6	BANK OF MAHARASHTRA	0.56	0.00	0.00	0.40	0.00	0.00	8.50	0.45	5.33
7	CANARA BANK	4.40	0.00	0.00	3.35	0.74	22.17	88.70	37.09	41.81
8	CENTRAL BANK OF INDIA CORPORATION BANK	1.47 5.82	0.00	0.00	4.20 3.83	4.84	115.07	53.51 96.97	35.29	65.94 14.47
10	DENA BANK	0.63	0.00	0.00	0.32	0.00	0.00	10.35	14.03 0.21	2.06
10	INDIAN BANK	0.03	0.00	0.25	0.32	0.00	0.00	10.35	0.21	53.21
12	INDIAN DANK INDIAN OVERSEAS BANK	1.20	0.03	0.00	0.00	0.00	0.00	30.81	5.58	18.13
13	ORIENTAL BANK OF COMMERCE	0.10	0.00	0.00	0.02	0.00	0.00	0.62	0.00	0.00
13	PUNJAB & SIND BANK	0.10	0.00	0.00	0.02	0.00	0.00	0.02	0.00	0.00
15	PUNJAB NATIONAL BANK	0.37	0.00	0.00	0.28	0.00	0.00	4.95	0.00	0.00
16	SYNDICATE BANK	1.92	0.00	0.00	1.49	7.92	532.48	35.98	17.50	48.63
17	UCO BANK	0.05	0.00	0.00	0.02	0.00	0.00	3.28	0.00	0.00
18	UNION BANK OF INDIA	0.98	0.00	0.00	1.01	0.00	0.00	42.30	6.31	14.93
19	UNITED BANK OF INDIA	0.10	0.15	147.20	0.05	0.00	0.00	1.48	0.15	10.33
20	VIJAYA BANK	0.29	0.00	0.00	0.27	0.00	0.00	16.39	7.64	46.58
21	IDBI BANK LTD.	0.17	0.00	0.00	0.05	0.00	0.00	3.80	1.21	31.98
	SUB TOTAL	30.43	1.12	3.68	26.27	19.78	94.34	668.04	178.77	27.51
22	AXIS BANK LTD.	0.00	0.00	0.00	0.00	0.00	0.00	5.20	0.00	0.00
23	CATHOLIC SYRIAN BANK LTD.	0.00	0.00	0.00	0.00	0.00	0.00	0.69	0.48	68.87
24	DCB BANK LIMITED	0.00	0.00	0.00	0.00	0.00	0.00	0.70	0.00	0.00
25	DHANALAXMI BANK LTD.	0.00	0.00	0.00	0.00	0.00	0.00	0.00	0.00	0.00
26	FEDERAL BANK LTD.	0.07	0.00	0.00	0.08	0.00	0.00	2.75	2.12	76.87
27	HDFC BANK LTD.	3.99	0.00	0.00	4.23	8.27	195.47	76.18	13.00	17.07
28	ICICI BANK LTD	1.98	0.00	0.00	1.36	1.00	73.42	31.36	14.19	45.24
29	INDUSIND BANK LTD.	0.00	0.00	0.00	0.00	0.00	0.00	0.00	1.24	0.00
30 31	JAMMU & KASHMIR BANK LTD.	0.00 0.50	0.00	0.00	0.00	0.00	0.00	0.50 3.88	0.00	0.00 17.13
32	KARNATAKA BANK LTD. Karur Vysya Bank Ltd	0.00	0.00	0.00	0.00	0.00	0.00	0.00	0.88	0.00
33	KOTAK MAHINDRA BANK LTD.	0.00	0.00	0.00	0.00	0.00	0.00	0.00	0.42	0.00
34	RBL BANK LTD.	1.55	0.00	0.00	1.97	0.00	0.00	18.40	13.05	70.93
35	SOUTH INDIAN BANK LTD.	0.00	0.00	0.00	0.40	0.00	0.00	2.35	0.00	0.00
36	YES BANK LTD.	0.00	9.39	0.00	0.00	0.05	0.00	0.00	9.44	0.00
37	BANDHAN BANK	0.00	0.00	0.00	0.00	0.00	0.00	0.00	0.00	0.00
-	SUB TOTAL	8.09	9.39	116.03	8.34	9.32	111.80	142.02	54.59	38.44
38	BICHOLIM URBAN CO-OP BANK LTD.	0.28	0.00	0.00	0.16	0.00	0.00	5.23	0.00	0.00
39	CITIZEN CO-OP BANK LTD,	0.00	0.00	0.00	0.00	0.00	0.00	0.00	0.00	0.00
40	GOA STATE CO-OP BANK LTD.	6.86	0.00	0.00	5.62	0.00	0.00	137.52	28.68	20.86
41	GOA URBAN CO-OP BANK LTD.	0.22	0.00	0.00	0.20	0.00	0.00	5.70	0.00	0.00
42	KONKAN MERCANTILE CO-OP BANK LTD.	0.02	0.00	0.00	0.02	0.00	0.00	1.09	0.00	0.00
43	MADGAON URBAN CO-OP BANK LTD.	0.00	0.00	0.00	0.05	0.00	0.00	3.10	0.00	0.00
44	MAPUSA URBAN CO-OP BANK LTD.	0.10	0.00	0.00	0.00	0.00	0.00	2.62	0.00	0.00
45	NKGSB CO-OP BANK LTD.	0.20	0.00	0.00	0.10	0.00	0.00	2.48	0.00	0.00
46	PMC BANK LTD.	0.05	0.00	0.00	0.00	0.00	0.00	3.04	0.00	0.00
47	SARASWAT CO-OP BANK LTD.	0.30	0.00	0.00	0.07	0.00	0.00	4.92	0.00	0.00
48	SHAMRAO VITHAL CO-OP BANK LTD.	0.00	0.00	0.00	0.00	0.00	0.00	0.99	0.00	0.00
49	TJSB SAHAKARI BANK LTD.	0.02	0.00	0.00	0.02	0.00	0.00	2.69	0.00	0.00
50	APNA SAHAKARI BANK LTD.	0.00	0.00	0.00	0.00	0.00	0.00	0.00	0.00	0.00
51	WOMEN CO-OP BANK LTD.	0.00	0.00	0.00	0.00	0.00	0.00	2.90	0.00	0.00
52 53	GP PARSIK SAHAKARI BANK LTD. CITIZEN CREDIT CO-OPERATIVE BK lt	0.00	0.00	0.00	0.00	0.00	0.00	1.00 0.52	0.00	0.00
55	SUB TOTAL	8.05	0.00	0.00	6.24	0.00	0.00	173.8	28.68	16.50

SBI

SI	GOA STATE UMMARY STATEMENT SHOWING INSTITUTION-WISE AND SECTOR WISE PERFORMANCE UNDER ACP FOR THE QUARTER									
30	SPIMART STATEMENT SHOWING INS		IDED June			NHANCL	UNDER		nount in	
SR. No.	Name of the Bank	MSME			EXPORT CREDIT			EDUCATION		
		с	Р	%	с	Р	%	с	Р	%
1	STATE BANK OF INDIA	640.23	170.13	26.57	82.78	2.32	2.80	63.91	2.90	4.5
2	Allahabad bank	11.41	0.93	8.15	1.40	0.00	0.00	1.75	0.00	0.0
3	ANDHRA BANK	10.00	1.17	11.68	0.40	0.00	0.00	1.30	0.00	0.0
4	BANK OF BARODA	113.50	17.24	15.19	23.65	2.03	8.58	14.91	0.45	3.0
5	Bank of India	383.61	34.61	9.02	23.00	0.00	0.00	31.40	0.00	0.0
6	BANK OF MAHARASHTRA	32.20	79.48	246.84	4.46	0.13	2.89	3.77	0.29	7.6
7	CANARA BANK	264.13	11.41	4.32	41.38	0.31	0.76	24.93	0.31	1.2
8	CENTRAL BANK OF INDIA	143.15	32.17	22.47	25.81	0.00	0.00	17.30	0.00	0.0
9	CORPORATION BANK	376.23	128.66	34.20	45.26	0.20	0.44	23.61	2.38	10.0
10	DENA BANK	29.70	0.33	1.12	5.67	0.00	0.00	5.56	0.00	0.0
11	INDIAN BANK	8.49	0.82	9.61	1.00	0.00	0.00	0.80	0.00	0.0
12	INDIAN OVERSEAS BANK	39.84	0.19	0.48	17.32	0.00	0.00	7.84	0.00	0.0
13	ORIENTAL BANK OF COMMERCE	21 70	3 94	18 15	3 50	0.00	0.00	3 50	0.00	0.0

SLBC GOA : CONVENOR BANK-STATE BANK OF INDIA CO. C T A T F

3	ANDHRA BANK	10.00	1.17	11.68	0.40	0.00	0.00	1.30	0.00	0.00
4	BANK OF BARODA	113.50	17.24	15.19	23.65	2.03	8.58	14.91	0.45	3.02
5	BANK OF INDIA	383.61	34.61	9.02	23.00	0.00	0.00	31.40	0.00	0.00
6	BANK OF MAHARASHTRA	32.20	79.48	246.84	4.46	0.13	2.89	3.77	0.29	7.66
7	CANARA BANK	264.13	11.41	4.32	41.38	0.31	0.76	24.93	0.31	1.25
8	CENTRAL BANK OF INDIA	143.15	32.17	22.47	25.81	0.00	0.00	17.30	0.00	0.00
9	CORPORATION BANK	376.23	128.66	34.20	45.26	0.20	0.00	23.61	2.38	10.07
10	DENA BANK	29.70		1.12	5.67	0.20	0.00	5.56	0.00	0.00
			0.33							
11	INDIAN BANK	8.49	0.82	9.61	1.00	0.00	0.00	0.80	0.00	0.00
12	INDIAN OVERSEAS BANK	39.84	0.19	0.48	17.32	0.00	0.00	7.84	0.00	0.00
13	ORIENTAL BANK OF COMMERCE	21.70	3.94	18.15	3.50	0.00	0.00	3.50	0.00	0.00
14	PUNJAB & SIND BANK	3.00	0.08	2.67	0.62	0.53	84.90	0.60	0.53	87.83
15	PUNJAB NATIONAL BANK	45.64	0.00	0.00	7.08	0.00	0.00	7.05	0.00	0.00
16	SYNDICATE BANK	108.47	86.32	79.58	20.26	0.00	0.00	36.90	0.00	0.00
17	UCO BANK	11.00	0.48	4.36	2.59	0.00	0.00	3.65	0.00	0.00
18	UNION BANK OF INDIA	112.54	45.53	40.45	11.47	0.00	0.00	8.25	0.00	0.00
19	UNITED BANK OF INDIA	5.00	4.08	81.54	1.05	0.00	0.00	0.90	0.00	0.00
20	VIJAYA BANK	62.25	23.23	35.60	2.04	0.62	30.56	3.11	0	0
21	IDBI BANK LTD.	21.00	0.56	2.68	2.00	0.14	7.01	2.25	0.91	40.65
21	IDDI DANK ETD:	21.00	0.50	2.00	2.00	0.14	7.01	263.2	14.6	-0.05
		2443.09	792.05	22.01	222.76	6 70	1 05			E EO
22			782.05	32.01	322.76	6.28	1.95	2.00	9	5.58
22	AXIS BANK LTD.	27.20	3.44	12.66	3.70	0.01	0.21	3.80	0.01	0.20
23	CATHOLIC SYRIAN BANK LTD.	3.50	0.00	0.00	0.30	0.00	0.00	0.25	0.00	0.00
24	DCB BANK LIMITED	20.00	0.00	0.00	0.20	0.00	0.00	1.05	0.00	0.00
25	DHANALAXMI BANK LTD.	3.00	0.00	0.00	0.10	0.00	0.00	0.20	0.00	0.00
26	FEDERAL BANK LTD.	11.37	1.62	14.26	1.07	0.00	0.00	8.20	0.00	0.00
27	HDFC BANK LTD.	251.27	68.09	27.10	26.60	0.00	0.00	30.73	0.00	0.00
28	ICICI BANK LTD	186.09	22.77	12.24	31.13	0.00	0.00	17.13	0.00	0.00
29	INDUSIND BANK LTD.	18.00	7.01	38.97	2.40	0.00	0.00	1.60	0.00	0.00
30	JAMMU & KASHMIR BANK LTD.	2.00	0.00	0.00	0.25	0.00	0.00	0.15	0.00	0.00
31	KARNATAKA BANK LTD.	12.00	3.66	30.47	0.83	0.00	0.00	2.05	0.00	0.00
32	Karur Vysya Bank Ltd	2.00	0.00	0.00	0.20	0.00	0.00	0.20	0.00	0.00
33	KOTAK MAHINDRA BANK LTD.	12.00	0.00	0.00	1.20	0.00	0.00	1.40	0.00	0.00
34	RBL BANK LTD.	25.54	5.41	21.18	5.58	0.01	0.22	3.60	1.89	52.47
35	SOUTH INDIAN BANK LTD.	3.00	0.00	0.00	0.46	0.00	0.00	0.40	0.00	0.00
36	YES BANK LTD.	1320.00	132.89	10.07	6.00	0.00	0.00	4.20	0.00	0.00
37	BANDHAN BANK	3.00	0.00	0.00	0.20	0.00	0.00	0.20	0.00	0.00
	SUB TOTAL	1899.97	244.90	12.89	80.22	0.02	0.02	75.16	1.90	2.52
38	BICHOLIM URBAN CO-OP BANK LTD.	21.60	0.00	0.00	8.20	0.00	0.00	2.29	0.00	0.00
39	CITIZEN CO-OP BANK LTD,	13.16	0.00	0.00	0.40	0.00	0.00	0.13	0.00	0.00
40	GOA STATE CO-OP BANK LTD.	163.62	12.42	7.59	29.19	0.00	0.00	20.94	0.00	0.00
41	GOA URBAN CO-OP BANK LTD.	62.91	26.46	42.07	16.09	0.03	0.19	3.86	0.21	5.36
	KONKAN MERCANTILE CO-OP BANK			-			-			
42	LTD.	2.50	0.00	0.00	0.05	0.00	0.00	0.05	0.00	0.00
	MADGAON URBAN CO-OP BANK LTD.	2.20	0.00						0.00	0.00
44	MAPUSA URBAN CO-OP BANK LTD.	17.65	0.00	0.00	1.61	0.00	0.00	2.37	0.00	0.00
45	NKGSB CO-OP BANK LTD.	6.50	0.00	0.00	0.10	0.00	0.00	0.35	0.00	0.00
-	PMC BANK LTD.		2.21	11.37	2.00		0.00	2.65		0.00
46		19.40				0.01	-		0.01	
47	SARASWAT CO-OP BANK LTD.	18.98	77.99	410.86	1.75	0.00	0.00	3.20	0.00	0.00
48	SHAMRAO VITHAL CO-OP BANK LTD.	4.00	0.00	0.00	0.10	0.00	0.00	0.70	0.00	0.00
49	TJSB SAHAKARI BANK LTD.	6.00	0.00	0.00	0.10	0.00	0.00	0.50	0.00	0.00
							#DIV			
50	APNA SAHAKARI BANK LTD.	4.00	0.00	0.00	0.00	0.00	/0!	0.30	0.00	0.00
51	WOMEN CO-OP BANK LTD.	5.50	0.00	0.00	0.20	0.00	0.00	0.45	0.00	0.00
							#DIV			
52	GP PARSIK SAHAKARI BANK LTD.	5.50	5.31	96.49	0.00	0.00	/0!	0.40	0.00	0.00
	CITIZEN CREDIT CO-OPERATIVE BANK			-				-	-	
53	LIMITED	8.00	0.00	0.00	2.60	0.00	0.00	0.90	0.00	0.00
	SUB TOTAL	361.50	124.40	34.41	62.69	0.05	0.07	39.20	0.22	0.56
	GRAND TOTAL	4704.56	1151.34	24.47	465.67	6.35	1.36	377.6	16.8	4.45
L	STATE I VIAL	77 57155	1101104			0.00	1.50	57710	10.0	1175

भारतीय स्टेट बैंक State Bank of India

SRI

Annexure 3.3.4

(Amount in Crores)

SLBC GOA : CONVENOR BANK-STATE BANK OF INDIA GOA STATE SUMMARY STATEMENT SHOWING INSTITUTION-WISE AND SECTOR WISE PERFORMANCE UNDER ACP FOR THE QUARTER ENDED June 2018

SR.			(Amount in Crores)							
No.	Name of the Bank	HOUSING			RENEWABLE ENERGY			OTHERS		
		С	Р	%	С	Р	%	С	Р	%
1	STATE BANK OF INDIA	215.63	3.87	1.79	0.75	1.55	207.22	8.17	0.00	0.00
2	Allahabad bank	4.88	2.27	46.52	0.01	0.00	0.00	0.13	0.00	0.00
3	ANDHRA BANK	2.50	1.09	43.60	0.01	0.00	0.00	0.13	0.00	0.00
4	BANK OF BARODA	39.65	1.17	2.95	0.21	0.00	0.00	1.99	0.33	16.37
5	BANK OF INDIA	127.98	0.00	0.00	0.49	0.00	0.00	4.52	0.00	0.00
6	BANK OF MAHARASHTRA	12.99	0.00	0.00	0.05	0.00	0.00	0.50	0.00	0.00
7	CANARA BANK	91.20	2.08	2.28	0.40	0.00	0.00	3.71	0.00	0.00
8	CENTRAL BANK OF INDIA	57.43	0.00	0.00	0.32	0.00	0.00	2.50	0.24	9.42
9	CORPORATION BANK	129.78	3.36	2.59	0.43	0.00	0.00	4.31	0.12	2.67
10	DENA BANK	14.25	0.10	0.70	0.09	0.00	3.32	1.06	0.12	10.86
11		5.25	7.00	133.33	0.01	0.00	0.00	0.23	0.04	17.46
12	INDIAN OVERSEAS BANK	22.26	0.00	0.00	0.16	0.00	0.00	1.52	0.40	26.36
13	ORIENTAL BANK OF COMMERCE	4.70	0.00	0.00	0.03	0.00	0.00	0.33	0.00	0.00
14	PUNJAB & SIND BANK	1.00	0.00	0.00	0.01	0.00	0.00	0.08	0.00	0.00
15	PUNJAB NATIONAL BANK	12.50	0.00 0.00	0.00	0.04	0.00	0.00	0.28	0.00	0.00
16 17	SYNDICATE BANK UCO BANK	43.03 4.00	0.00	0.00 3.75	0.26	0.00	0.00	2.33 0.17	0.53	22.77 0.00
17	UNION BANK OF INDIA	27.38	0.13	0.81	0.01	0.00	0.00	1.74	0.00	0.00
10	UNITED BANK OF INDIA	27.38	0.22	21.58	0.22	0.00	0.00	0.17	0.00	0.00
20	VIJAYA BANK	55.03	3.42	6.21	0.01	0.00	0.00	0.38	0.00	0.00
20	IDBI BANK LTD.	5.14	3.73	72.66	0.03	0.00	0.00	0.26	0.00	0.00
	SUB TOTAL	878.69	174.29	19.83	3.58	1.55	43.28	34.50	1.76	5.11
22	AXIS BANK LTD.	1.76	0.00	0.00	0.03	0.00	0.00	0.38	0.00	0.00
23	CATHOLIC SYRIAN BANK LTD.	0.80	0.00	0.00	0.01	0.00	0.00	0.08	0.00	0.00
24	DCB BANK LIMITED	0.91	0.00	0.00	0.01	0.00	0.00	0.17	0.05	32.82
25	DHANALAXMI BANK LTD.	0.25	0.00	0.00	0.01	0.00	0.00	0.08	0.00	0.00
26	FEDERAL BANK LTD.	3.69	0.00	0.00	0.04	0.00	0.00	0.35	0.00	0.00
27	HDFC BANK LTD.	32.34	3.05	9.43	0.29	0.00	0.00	48.88	7.29	14.91
28	ICICI BANK LTD	67.39	0.00	0.00	0.32	0.00	0.00	2.38	0.00	0.00
29	INDUSIND BANK LTD.	2.50	0.00	0.00	0.02	0.00	0.00	0.17	0.00	0.00
30	JAMMU & KASHMIR BANK LTD.	0.80	0.00	0.00	0.01	0.00	0.00	0.08	0.00	0.00
31	KARNATAKA BANK LTD.	3.55	0.00	0.00	0.02	0.00	0.00	0.26	0.00	0.00
32	Karur Vysya Bank Ltd	0.50	0.00	0.00	0.01	0.00	0.00	0.08	0.00	0.00
33	KOTAK MAHINDRA BANK LTD.	0.90	0.00	0.00	0.02	0.00	0.00	0.16	0.00	0.00
34	RBL BANK LTD.	6.86	2.93	42.72	0.17	0.00	0.00	0.94	10.72	1135.16
35	SOUTH INDIAN BANK LTD.	1.25	1.80	144.00	0.01	0.00	0.00	0.23	0.00	0.00
36	YES BANK LTD.	0.88	0.00	0.00	0.03	0.00	0.00	0.27	0.00	0.00
37	BANDHAN BANK	0.60	0.00	0.00	0.00	0.00	0.00	0.00	0.00	0.00
20	SUB TOTAL	124.98	7.78	6.23	0.98	0.00	0.00	54.52	18.06	33.12
38	BICHOLIM URBAN CO-OP BANK LT	14.56	0.00	0.00	0.10	0.00	0.00	1.14	0.00	0.00
39 40	CITIZEN CO-OP BANK LTD, GOA STATE CO-OP BANK LTD.	8.44 67.14	0.00 1.56	0.00	0.01 0.59	0.00	0.00 180.57	0.08 4.77	0.00 3.21	0.00 67.31
40	GOA STATE CO-OP BANK LTD. GOA URBAN CO-OP BANK LTD.	38.63	41.45	107.32	0.59	0.00	0.00	4.77	0.00	0.00
41	KONKAN MERCANTILE CO-OP BANK	20.02	41.42	107.32	0.20	0.00	0.00	1.50	0.00	0.00
42	LTD.	0.60	0.00	0.00	0.00	0.00	0.00	0.05	0.00	0.00
	MADGAON URBAN CO-OP BANK	0.00	0100	0.00	0.00	0.00	0.00	0.00	0.00	0.00
43	LTD.	1.55	0.01	0.37	0.01	0.00	0.00	0.15	0.00	0.00
44	MAPUSA URBAN CO-OP BANK LTD.	6.80	0.00	0.00	0.09	0.00	0.00	1.26	0.00	0.00
45	NKGSB CO-OP BANK LTD.	0.85	0.00	0.00	0.02	0.00	0.00	0.17	0.00	0.00
46	PMC BANK LTD.	5.25	1.95	37.21	0.02	0.00	0.00	0.26	0.00	0.00
47	SARASWAT CO-OP BANK LTD.	3.80	0.00	0.00	0.04	0.00	0.00	0.52	0.00	0.00
48	SHAMRAO VITHAL CO-OP BANK LT	0.40	0.00	0.00	0.01	0.00	0.00	0.08	0.00	0.00
49	TJSB SAHAKARI BANK LTD.	0.70	0.00	0.00	0.02	0.00	0.00	0.09	0.00	0.00
50	APNA SAHAKARI BANK LTD.	0.45	0.00	0.00	0.01	0.00	0.00	0.09	0.00	0.00
51	WOMEN CO-OP BANK LTD.	1.00	0.00	0.00	0.02	0.00	0.00	0.14	0.00	0.00
52	GP PARSIK SAHAKARI BANK LTD.	0.20	0.35	173.80	0.00	0.00	0.00	0.09	0.00	0.00
53	CITIZEN CREDIT CO-OPERATIVE BK	1.60	0.00	0.00	0.02	0.00	0.00	0.14	0.00	0.00
	SUB TOTAL	151.96	45.32	29.82	1.15	1.07	92.96	10.52	3.21	30.50
	GRAND TOTAL	1155.63	227.39	19.68	5.70	2.61	45.84	99.54	23.03	23.13

SRI

Annexure 3.3.5

SLBC GOA : CONVENOR BANK-STATE BANK OF INDIA GOA STATE SUMMARY STATEMENT SHOWING INSTITUTION-WISE AND SECTOR WISE PERFORMANCE UNDER

ACP FOR THE QUARTER ENDED June 2018	(Amount in Crores)	

SR. No.	Name of the Bank	SOCIAI		RUCTURE	TOTAL (CREDIT POTENTIAL+MSME+EXPORT CREDIT+EDUCATION+HOUSING +RENEWABLE ENERGY+OTHERS+SOCIAL INFRASTRUCTURE)		
		C	Р	%	С	Р	%
1	STATE BANK OF INDIA	8.08	0.00	0.00	1155.24	211.79	18.33
2	ALLAHABAD BANK	0.19	0.00	0.00	19.77	3.20	16.18
3	ANDHRA BANK	0.19	0.00	0.00	14.53	2.26	15.54
4	BANK OF BARODA	2.11	0.00	0.00	240.23	25.34	10.55
5	BANK OF INDIA	5.32	0.00	0.00	665.07	56.82	8.54
6	BANK OF MAHARASHTRA	0.53	0.00	0.00	63.00	80.35	127.55
7	CANARA BANK	4.70	0.00	0.00	519.16	51.21	9.86
8	CENTRAL BANK OF INDIA	3.53	0.00	0.00	303.56	67.69	22.30
9	CORPORATION BANK	5.27	0.00	0.00	681.87	148.74	21.81
10		1.21	0.00	0.00	67.89 17.72	0.76	1.12
11 12	INDIAN BANK INDIAN OVERSEAS BANK	0.19	0.00	0.00	17.72	8.79 6.17	49.58 5.10
12	ORIENTAL BANK OF COMMERCE		0.00	0.00			11.31
13	PUNJAB & SIND BANK	0.43	0.00	0.00	34.81 5.40	3.94 1.13	21.01
14	PUNJAB & SIND BANK PUNJAB NATIONAL BANK	0.09	0.00	0.00	5.40 77.93	0.00	0.00
15	SYNDICATE BANK	3.12	0.00	0.00	250.36	104.35	41.68
10	UCO BANK	0.19	0.00	0.00	230.30	0.63	2.53
18	UNION BANK OF INDIA	2.15	0.00	0.00	206.04	52.06	25.27
10	UNITED BANK OF INDIA	0.19	0.00	0.00	10.90	4.68	42.98
20	VIJAYA BANK	0.38	0.00	0.00	139.61	327.90	234.87
21	IDBI BANK LTD.	0.28	0.00	0.00	34.75	6.57	18.90
	SUB TOTAL	39.98	0.00	0.00	4653.91	1164.38	25.02
22	AXIS BANK LTD.	0.40	0.00	0.00	42.47	3.46	8.14
23	CATHOLIC SYRIAN BANK LTD.	0.09	0.00	0.00	5.71	0.48	8.33
24	DCB BANK LIMITED	0.20	0.00	0.00	23.24	0.05	0.23
25	DHANALAXMI BANK LTD.	0.08	0.00	0.00	3.71	0.00	0.00
26	FEDERAL BANK LTD.	0.50	0.00	0.00	27.97	3.74	13.36
27	HDFC BANK LTD.	3.69	0.00	0.00	469.98	91.43	19.45
28	ICICI BANK LTD	3.53	0.00	0.00	339.34	36.96	10.89
29	INDUSIND BANK LTD.	0.22	0.00	0.00	24.91	8.25	33.14
30	JAMMU & KASHMIR BANK LTD.	0.08	0.00	0.00	3.87	0.00	0.00
31	KARNATAKA BANK LTD.	0.28	0.00	0.00	22.88	4.32	18.89
32	Karur Vysya Bank Ltd	0.08	0.00	0.00	3.07	0.42	13.54
33	KOTAK MAHINDRA BANK LTD.	0.21	0.00	0.00	15.88	0.00	0.00
34	RBL BANK LTD.	1.44	0.00	0.00	62.53	34.01	54.39
35	SOUTH INDIAN BANK LTD.	0.09	0.00	0.00	7.79	1.80	23.11
36	YES BANK LTD.	0.35	0.00	0.00	1331.72	142.33	10.69
37	BANDHAN BANK	0.09	0.00	0.00	4.09	0.00	0.00
20	SUB TOTAL	11.31	0.00	0.00	2389.15	327.24	13.70
38	BICHOLIM URBAN CO-OP BANK LTD.	1.69	0.00	0.00	54.81	0.00	0.00
39 40	CITIZEN CO-OP BANK LTD, GOA STATE CO-OP BANK LTD.	0.08	0.00	0.00	22.29 429.84	0.00 46.94	0.00 10.92
40	GOA URBAN CO-OP BANK LTD.	2.32	0.00	0.00	131.20	46.94 68.15	51.95
-11	KONKAN MERCANTILE CO-OP BANK	2.32	0.00	0.00	131.20	00.15	51.95
42	LTD.	0.09	0.00	0.00	4.43	0.00	0.00
43	MADGAON URBAN CO-OP BANK LTD.	0.18	0.00	0.00	7.61	0.00	0.10
44	MAPUSA URBAN CO-OP BANK LTD.	1.28	0.00	0.00	33.67	0.00	0.00
45	NKGSB CO-OP BANK LTD.	0.19	0.00	0.00	10.65	0.00	0.00
46	PMC BANK LTD.	0.29	0.00	0.00	32.92	4.19	12.72
47	SARASWAT CO-OP BANK LTD.	0.61	0.00	0.00	33.82	77.99	230.58
48	SHAMRAO VITHAL CO-OP BANK LTD.	0.09	0.00	0.00	6.36	0.00	0.00
49	TJSB SAHAKARI BANK LTD.	0.19	0.00	0.00	10.29	0.00	0.00
50	APNA SAHAKARI BANK LTD.	0.10	0.00	0.00	4.95	0.00	0.00
51	WOMEN CO-OP BANK LTD.	0.19	0.00	0.00	10.39	0.00	0.00
52	GP PARSIK SAHAKARI BANK LTD.	0.05	0.00	0.00	7.24	5.65	78.10
	CITIZEN CREDIT CO-OPERATIVE						
53	BANK LTD	0.19	0.00	0.00	13.97	0.00	0.00
	SUB TOTAL	13.61	0.00	0.00	814.44	202.94	24.92
	GRAND TOTAL	64.89	0.00	0.00	7857.50	1694.57	21.57




LBS- MIS-I

Statement showing Targets of Annual Credit Plans (ACP) for the year 2018-19

Name of the State/Union Territory: GOA

	(No. in	actuals, Amount Rs.	In thousands)
Sr. No	Categories	Yearly Targets u	nder ACP
		Number	Amount
1	Priority Sector		
1A	Agriculture = 1A(i)+1A(ii)+1A(iii)	1,02,000	98,38,614 8964436
1A(i)	Farm Credit	44,000	89,64,436
1A(ii)	Agriculture Infrastructure	7,000	4,65,743
1A(iii)	Ancillary Activities	51,000	4,08,435
	Micro, Small and Medium Enterprises =		
1B	1B(i)+1B(ii)+1B(iii)+1B(iv)+1B(v)	60,000	470,45,600
1B(i)	Micro Enterprises (Manufacturing + Service)	30,000	235,22,800
1B(ii)	Small Enterprises (Manufacturing + Service)	15,000	117,61,400
1B(iii)	Medium Enterprises (Manufacturing + Service)	15,000	117,61,400
1B(iv)	Khadi and Village Industries		
1B(v)	Others under MSMEs		
1C	Export Credit	2,500	46,56,697
1D	Education	16,000	37,76,472
1E	Housing	32,000	115,56,334
1F	Social Infrastructure	7,000	6,48,913
1G	Renewable Energy	500	57,004
1H	Others	6,000	9,95,357
2	Sub total= 1A+1B+1C+1D+1E+1F+1G+1H	2,26,000	785,74,991
3	Loans to weaker Sections under Priority Sector		
4	Non-Priority Sector		
4A	Agriculture		
4B	Education		
4C	Housing		
4D	Personal Loans under Non-Priority Sector		
4E	Others		
5	Sub-total = 4A+4B+4C+4D+4E		
	Total=2+5		



SBL

LBS- MIS-II

Statement showing Disbursements and Outstanding for the quarter ended June 2018

Name of the State/Union Territory: GOA

(No. in actuals, Amount Rs. in thousands)

Sr. No	Sector	Disbursem the end o quar	f current	Outstanding upto the end of current quarter		
		Number	Amount	Number	Amount	
1	Priority Sector					
1A	Agriculture= 1A(i)+1A(ii)+1A(iii)	8,757	26,70,446	31,325	57,15,247	
1A(i)	Farm Credit	2,351	22,24,316	5,658	17,13,868	
1A(ii)	Agriculture Infrastructure	280	1 05,100	321	1,19,384	
1A(iii)	Ancillary Activities	6,126	3,41,030	25,346	38,81,995	
1B	Micro, Small and Medium Enterprises = 1B(i)+1B(ii)+1B(iii)+1B(iv)+1B(v)	7,642	115,13,424	46,392	253,61,590	
1B(i)	Micro Enterprises (Manufacturing + Service)	1,680	41,06,838	10,207	90,47,637	
1B(ii)	Small Enterprises (Manufacturing + Service)	2,860	30,71,603	17,223	67,07,765	
1B(iii)	Medium Enterprises (Manufacturing + Service)	3,102	43,34,983	18,962	96,06,188	
1B(iv)	Khadi and Village Industries					
1B(v)	Others under MSMEs					
1C	Export Credit	2	63,474	2	63,474	
1D	Education	3,650	1,68,025	3,747	5,35,837	
1E	Housing	5,780	22,73,879	22,325	251,46,359	
1F	Social Infrastructure	0	0	0	0	
1G	Renewable Energy	1	26,130	8	20,000	
1H	Others	613	230,274	32,496	182,48,133	
2	Sub total= 1A+1B+1C+1D+1E+1F+1G+1H	26,445	169,45,652	1,36,295	385,94,374	
3	Loans to weaker Sections under Priority Sector					
4	Non-Priority Sector					
4A	Agriculture					
4B	Education					
4C	Housing					
4D	Personal Loans under Non-Priority Sector					
4E	Others					
5	Sub-total = 4A+4B+4C+4D+4E					
	Total=2+5					



LBS- MIS-III

Statement showing Achievement vis-à-vis Targets for the quarter ended 30.06.2018.

Name of the State/Union Territory: GOA

(No. in actuals, Amount Rs. in thousands)

Sr. No	Sector	Yearly Targets under ACP		Achievement upto the end of the current quarter (%)	
		Number	Amount	Number	Amount
1	Priority Sector				
1A	Agriculture= 1A(i)+1A(ii)+1A (iii)	1,02,000	98,38,614	8.58	15.75
1A(i)	Farm Credit	44 000	89,64,436	5.34	13.13
1A(ii)	Agriculture Infrastructure	7 000		4.00	0.62
1A(iii)	Ancillary Activities	51 000	4,08,435	12.01	2.01
18	Micro, Small and Medium Enterprises = 1B(i)+1B(ii)+1B(iii)+1B(iv)+1B(v)	60,000	470,45,600	12.74	679.39
1B(i)	Micro Enterprises (Manufacturing + Service)	30,000	235,22,800	5.60	24.23
1B(ii)	Small Enterprises (Manufacturing + Service)	15,000	117,61,400	19.06	18.12
1B(iii)	Medium Enterprises (Manufacturing + Service)	15,000	117,61,400	20.68	25.58
1B(iv)	Khadi and Village Industries				
1B(v)	Others under MSMEs				
1C	Export Credit	2,500		0.08	
1D	Education		37,76,472	22.81	0.99
1E	Housing	32,000	115,56,334	18.06	13.41
1F	Social Infrastructure	7,000	6,48,913	0	0
1G	Renewable Energy	500	,	0.20	
1H	Others	6,000	9,95,357	10.21	1.36
2	Sub total= 1A+1B+1C+1D+1E+1F+1G+1H	2,26,000	785,74,991	11.70	21.57
3	Loans to weaker Sections under Priority Sector				
4	Non-Priority Sector				
4A	Agriculture				
4B	Education				
4C 4D	Housing Personal Loans under Non-Priority Sector				
4E	Others				
5	Sub-total = 4A+4B+4C+4D+4E				

SBI

3.04 Review of Priority Sector Advances (PSA)

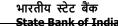
Performance under Priority Sector Advances, DIR and Weaker Section Advances etc. as on 30.06.2017, 30.09.2017, 31.12.2017, 31.03.2018 and 30.06.2018 is as under:

(Rs. in Crores)

S. No.	Parameters	Bench Mark	30.06.17	30.09.17	31.12.17	31.03.18	30.06.18
i	Total Deposits	N.A.	69135.67	67768.15	68009.36	70108.74	71843.48
ii	Total Advances	N.A.	19493.62	20044.21	21423.93	21748.84	21649.02
iii	C.D. Ratio	N.A.	28.19%	29.58%	31.50%	31.02%	30.13%
iv	Total PSA.	N.A.	7268.22	7608.08	8207.24	7906.77	7134.56
	%age of PSA to Total Advances	40%	37.29%	37.96%	38.31%	36.35%	32.96%
V	DIR Advances	N.A.	0.88	0.40	0.37	0.33	1.56
	%age of DIR Adv. to Total Advances	1%	0.01%	0.01%	0.01%	0.01%	0.01%
vi	Weaker Section Advances	N.A.	841.44	902.25	960.23	1087.36	936.23
	%age of Weaker Sec. Adv. to Total Adv.	10%	4.31%	4.50%	4.48%	5.00%	4.32%
vii	SC/ST Advances	N.A.	236.58	234.70	321.61	319.00	259.48
	%age of SC/ST* Adv. To Total Advances	5%	1.21%	1.17%	1.50%	1.47%	1.19%
viii	Advances to Women	N.A.	2298.85	2317.52	2426.59	2563.09	2636.07
	%age of Adv. to Women to Total Adv.	10%	11.79%	11.56%	11.33%	11.79%	12.18%
ix	Direct Agriculture Advances	N.A.	783.00	760.04	772.66	805.37	940.93
	%age of Direct Agri. Adv. To Total Adv.	18%	4.01%	3.79%	3.61%	3.70%	4.35%

*(% of SC/ST population to total population of Goa is 18%)

(Detailed reports enclosed as Annexure 3.4.1 to 3.4.4)




3.05 Priority sector advances: position as on 30.06.2018

- Total Priority Sector Advances as on 30.06.2018 was Rs.7,134.56 crs which was 32.96% of total advances level of Rs.21,649.02 crs. The level of priority sector advances has decreased by Rs.133.66 crs over June, 2017 last year.
- ii) The total Advances under DIR Scheme as on 30.06.2018 was Rs.1.56 crs which was less than 1% of total advances.
- iii) The level of Advances to Weaker Sections of society as on 30.06.2018 was Rs.936.23 crs with increase of Rs.94.79 crs over June, 2017 level. The percentage of advances to weaker sections of society was 4.32% as against the bench mark level of 10% of total advances.
- iv) The total Advances to SC / ST as on 30.06.2018 was Rs.259.48 crs with an increase of Rs.22.90 crs over June, 2017 level. In percentage terms the advances to SC / ST was 1.19% which is much below the bench mark level of 5% of total advances.
- v) The level of Direct Agriculture Advances was Rs.940.93 crs as on 30.06.2018 with an increase of Rs. 157.93 crs over June, 2017 level. The performance in terms of percentage of Direct Agriculture Advances to total advances was 4.35% which is much below the benchmark level of 18% of total advances.
- vi) The level of Advances to Women was Rs.2,636.07 crs as on 30.06.2018 with an increase of Rs.337.22 crs over June, 2017 level. In percentage terms the Advances to Women was 12.18% as against the bench mark level of 10% of total advances outstanding.
- vii) Though the State registered an increase in some of the sectors during the quarter ended 30.06.2018 as against that of June, 2017 level, the bench mark levels under Advances to Weaker Sections of society, SC / ST, DIR Scheme and Direct Agriculture advances could not be achieved.

3.06 CD RATIO

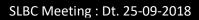
- The advances level as on 30.06.2018 was Rs.21,649.02 crs with increase of Rs.2,155.40 crs over the June, 2017 level of Rs.19.493.62 crs. The deposit level as on 30.06.2018 being at Rs.71,843.48 crs has increased by Rs.2,707.81 crs over June, 2017 level of Rs.69,135.67 crs
- ii) The CD ratio as on 30.06.2018 was 30.13 % which is 1.94 % above June, 2017 level.
- iii) The disbursements under RIDF for state of Goa amounted to Rs.598.51 crs till June, 2018 as advised by NABARD. Considering the RIDF disbursements, the CD ratio for Goa state works out to 31.92%.
- iv) The NRE deposit level as on 30.06.2018 was Rs.14,547.20 crs. The CD ratio works out to 37.78 % if NRE deposit is excluded from the total Deposit.
- v) SIDBI has deposit of Rs.0.45 Crs and advances of Rs.34.06 Crs to units based in the state of Goa. The C:D ratio works out to 30.18 % if we consider the figures for calculating C:D ratio.



SLBC GOA : CONVENOR BANK-STATE BANK OF INDIA

GOA STATE

		DEP	OSITS AND ADV	ANCES AS ON J	lune 2018	(Am	ount in Cr)
SR. No.	Name of the Bank	DOMESTIC DEPOSITS	NRE DEPOSITS	TOTAL DEPOSITS	TOTAL ADVANCES		Credit Deposit Ratio
		AMOUNT	AMOUNT	AMOUNT	NO.	AMOUNT	%
1	STATE BANK OF INDIA	11129.18	4322.46	15451.64	52836	4075.92	26.38
2	Allahabad bank	174.61	1.14	175.75	748	23.84	13.56
3	ANDHRA BANK	160.47	12.95	173.42	1206	170.39	98.26
4	BANK OF BARODA	2605.86	1358.63	3964.50	9152	438.09	11.05
5	BANK OF INDIA	5850.47	1169.63	7020.10	29158	1571.49	22.39
6	BANK OF MAHARASHTRA	763.43	93.25	856.68	4046	270.61	31.59
7	CANARA BANK	4872.57	1690.15	6562.72	28828	1818.61	27.71
8	CENTRAL BANK OF INDIA	1967.61	167.52	2135.13	4875	492.16	23.05
9	CORPORATION BANK	4282.46	1640.53	5922.99	13114	1159.84	19.58
<u>10</u> 11	DENA BANK INDIAN BANK	1183.84 470.73	381.42 342.38	1565.26 813.11	1612 171201	297.65 93.29	<u>19.02</u> 11.47
11	INDIAN DANK INDIAN OVERSEAS BANK	1350.47	253.19	1603.65	8913	387.21	24.15
13	ORIENTAL BANK OF COMMERCE	685.44	39.34	724.77	1785	288.35	39.78
14	PUNJAB & SIND BANK	38.14	0.06	38.20	226	13.51	35.36
15	PUNJAB NATIONAL BANK	284.05	16.85	300.90	220	187.51	62.32
16	SYNDICATE BANK	1993.99	236.05	2230.04	12083	404.83	18.15
17	UCO BANK	370.41	12.94	383.35	1108	53.73	14.02
18	UNION BANK OF INDIA	1502.22	223.08	1725.31	4850	470.87	27.29
19	UNITED BANK OF INDIA	79.80	6.29	86.09	728	51.11	59.36
20	VIJAYA BANK	510.89	71.00	581.89	4425	283.09	48.65
21	IDBI BANK LTD.	307.52	18.60	326.11	1344	143.85	44.11
	SUB TOTAL	40584.15	12057.46	52641.61	352438	12695.94	24.12
22	AXIS BANK LTD.	1472.16	0.00	1472.16	0	506.04	34.37
23	CATHOLIC SYRIAN BANK LTD.	36.90	10.68	47.58	2855	50.60	106.34
24	DCB BANK LIMITED	2.77	0.00	2.77	243	0.18	6.60
25	DHANALAXMI BANK LTD.	8.74	0.42	9.16	96	2.19 193.49	23.86 19.22
26 27	FEDERAL BANK LTD. HDFC BANK LTD.	278.42 4903.77	728.53 1547.79	1006.95 6451.56	5526 99742	2252.84	34.92
27	ICICI BANK LTD	1873.13	0.00	1873.13	14984	708.15	37.81
20	INDUSIND BANK LTD.	144.74	19.22	163.96	14564	573.67	349.88
30	JAMMU & KASHMIR BANK LTD.	19.96	0.22	20.19	361	49.94	247.43
31	KARNATAKA BANK LTD.	478.32	67.40	545.72	3892	160.09	29.34
32	Karur Vysya Bank Ltd	32.37	10.99	43.36	450	48.03	110.77
33	KOTAK MAHINDRA BANK LTD.	210.27	0.00	210.27	350	81.31	38.67
34	RBL BANK LTD.	411.61	9.92	421.53	10750	48.83	11.58
35	SOUTH INDIAN BANK LTD.	41.41	26.60	68.01	325	59.63	87.68
36	YES BANK LTD.	682.95	47.97	730.91	740	358.93	49.11
37	BANDHAN BANK	0.07	0.00	0.07	1926	0.05	73.40
	SUB TOTAL	10597.60	2469.74	13067.34	156804	5093.98	38.98
38	BICHOLIM URBAN CO-OP BANK LT	370.80	0.00	370.80	8889	296.80	80.04
39	CITIZEN CO-OP BANK LTD,	201.56	0.00	201.56	1272	88.69 1291.30	44.00
40 41	GOA STATE CO-OP BANK LTD. GOA URBAN CO-OP BANK LTD.	1785.66 904.39	0.02	1785.68 904.39	28766 8678	532.43	72.31 58.87
41	KONKAN MERCANTILE CO-OP	304.39	0.00	904.39	010	552. 4 5	50.0/
42	BANK LTD.	2.81	0.00	2.81	63	15.05	536.35
43	MADGAON URBAN CO-OP BANK LT	91.36	0.00	91.36	3472	113.94	124.72
44	MAPUSA URBAN CO-OP BANK LTD.	361.96	0.00	361.96	4879	91.19	25.19
45	NKGSB CO-OP BANK LTD.	207.76	0.38	208.14	496	226.57	108.85
46	PMC BANK LTD.	817.69	8.27	825.96	1201	26.38	3.19
47	SARASWAT CO-OP BANK LTD.	888.44	8.02	896.46	310	714.80	79.74
48	SHAMRAO VITHAL CO-OP BANK LT	80.85	1.50	82.35	229	74.87	90.92
49	TJSB SAHAKARI BANK LTD.	175.87	0.07	175.94	3201	149.19	84.80
	APNA SAHAKARI BANK LTD.	31.12	0.00	31.12	166	67.21	216.00
50		68.64	0.00	68.64	3019	43.84	63.88
51	WOMEN CO-OP BANK LTD.						· · -
	GP PARSIK SAHAKARI BANK LTD.	17.25	0.01	17.27	141	3.75	21.71
51 52	GP PARSIK SAHAKARI BANK LTD. CITIZEN CREDIT CO-OPERATIVE	17.25					
51	GP PARSIK SAHAKARI BANK LTD.		0.01 1.74 20.00	17.27 110.11 6134.53	141 635 65417	3.75 123.08 3859.10	21.71 111.78 62.91



SBI

•

Annexure 3.4.2

SLBC GOA : CONVENOR BANK-STATE BANK OF INDIA GOA STATE

SR. No.	Name of the Bank	TOTAL PRIORITY	% P.S. ADV TO	ADV		% of DIR to		ANCE TO	t In Crores) % of Weaker
		ADVANCES	DTAL % P.S. ADV UNDER % of ADVANCE TO ORITY ADV TO DIR SCHEME DIR to WEAKER SECTION CTOR TOTAL ADV Adv Adv			Section Adv to Total Adv			
		AMOUNT	%	NO	AMOUNT	%	NO	AMOUNT	%
1	STATE BANK OF INDIA	1032.84	25.34	13	1.05	0.03	1361	90.69	2.22
2	Allahabad bank	21.80	91.47	0	0.00	0.00	58	1.13	4.74
3	ANDHRA BANK	111.46	65.41	0	0.00	0.00	48	3.47	2.04
4	BANK OF BARODA	150.74	34.41	0	0.00	0.00	0	0.00	0.00
5	BANK OF INDIA	540.41	34.39	0	0.00	0.00	8230	275.70	17.54
6	BANK OF MAHARASHTRA	133.39	49.29	0	0.00	0.00	885	19.57	7.23
7	CANARA BANK	827.90	45.52	389	0.29	0.02	4178	36.12	1.99
8	CENTRAL BANK OF INDIA	308.40	62.66	0	0.00	0.00	330	131.08	26.63
9	CORPORATION BANK	667.91	57.59	0	0.00	0.00	2159	39.43	3.40
10	DENA BANK	52.45	17.62	0	0.21	0.07	130	2.76	0.93
11	INDIAN BANK	37.68	40.39	0	0.00	0.00	0	0.34	0.36
12	INDIAN OVERSEAS BANK	166.04	42.88	67	0.00	0.00	2031	16.46	4.25
13	ORIENTAL BANK OF COMMERCE	59.16	20.52	0	0.00	0.00	182	12.88	4.47
14	PUNJAB & SIND BANK	9.08	67.23	0	0.00	0.00	1	0.03	0.20
15	PUNJAB NATIONAL BANK	60.86	32.46	0	0.00	0.00	0	0.01	0.01
16	SYNDICATE BANK	212.52	52.50	0	0.00	0.00	276	4.02	0.99
17	UCO BANK	32.78	61.00	0	0.00	0.00	50	1.97	3.67
18	UNION BANK OF INDIA	311.56	66.17	0	0.00	0.00	1351	29.32	6.23
19	UNITED BANK OF INDIA	35.26	69.00	0	0.00	0.00	10	0.08	0.16
20	VIJAYA BANK	200.02	70.66	0	0.00	0.00	641	6.94	2.45
21	IDBI BANK LTD.	54.35	37.79	15	0.00	0.00	75	6.49	4.51
	SUB TOTAL	5026.63	39.59	484	1.55	0.01	21996	678.49	5.34
22	AXIS BANK LTD.	120.06	23.72	0	0.00	0.00	0	0.00	0.00
23	CATHOLIC SYRIAN BANK LTD.	8.08	15.97	0	0.00	0.00	0	0.00	0.00
24	DCB BANK LIMITED	0.02	8.63	0	0.00	0.00	5	0.00	0.60
25	DHANALAXMI BANK LTD.	0.46	21.15	0	0.00	0.00	0	0.00	0.00
26	FEDERAL BANK LTD.	21.03	10.87	0	0.00	0.00	27	1.17	0.61
27	HDFC BANK LTD.	296.62	13.17	0	0.00	0.00	7265	49.58	2.20
28	ICICI BANK LTD	87.98	12.42	0	0.00	0.00	823	28.64	4.04
29	INDUSIND BANK LTD.	117.75	20.52	0	0.00	0.00	2780	17.94	3.13
30	JAMMU & KASHMIR BANK LTD.	16.85	33.74	1	0.00	0.00	0	0.00	0.00
31	KARNATAKA BANK LTD.	63.01	39.36	0	0.00	0.00	2241	14.63	9.14
32	Karur Vysya Bank Ltd	0.15	0.31	0	0.00	0.00	0	0.00	0.00
33	KOTAK MAHINDRA BANK LTD.	18.11	22.27	0	0.00	0.00	0	0.00	0.00
34	RBL BANK LTD.	44.45	91.05	0	0.00	0.00	10525	37.86	77.54
35	SOUTH INDIAN BANK LTD.	16.07	26.94	0	0.00	0.00	0	0.00	0.00
36	YES BANK LTD.	155.87	43.43	0	0.00	0.00	31	2.32	0.65
37	BANDHAN BANK	0.00	0.00	0	0.00	0.00	0	0.00	0.00
	SUB TOTAL	966.50	18.97	1	0.00	0.00	23697	152.13	2.99
38	BICHOLIM URBAN CO-OP BANK	105.00	35.38	0	0.00	0.00	465	7.53	2.54
39	CITIZEN CO-OP BANK LTD,	62.50	70.47	0	0.00	0.00	48	5.82	6.56
40	GOA STATE CO-OP BANK LTD.	514.44	39.84	0	0.00	0.00	0	0.00	0.00
41	GOA URBAN CO-OP BANK LTD.	290.59	54.58	0	0.00	0.00	1688	34.64	6.51
42	KONKAN MERCANTILE CO-OP B	0.06	0.38	0	0.00	0.00	6	0.00	0.01
12	MADGAON URBAN CO-OP BANK	0.00	0.50	0	0.00	0.00	5	0.00	0.01
43	LTD.	47.20	41.42	0	0.00	0.00	1028	7.42	6.51
15	MAPUSA URBAN CO-OP BANK	-77.20	11.72	0	0.00	0.00	1020	דר. /	0.31
44	LTD.	26.95	29.55	0	0.00	0.00	300	3.63	3.98
45	NKGSB CO-OP BANK LTD.	7.16	3.16	0	0.00	0.00	10	10.28	4.54
46	PMC BANK LTD.	15.65	59.34	0	0.00	0.00	206	4.23	16.04
40	SARASWAT CO-OP BANK LTD.	0.00	0.00	0	0.00	0.00	200	0.00	0.00
ד/	SHAMRAO VITHAL CO-OP BANK	0.00	0.00	U	0.00	0.00	0	0.00	0.00
48	LTD.	5.03	6.72	0	0.00	0.00	12	0.77	1.02
40	TJSB SAHAKARI BANK LTD.	15.96	10.70	0	0.00	0.00	35	1.92	1.02
50	APNA SAHAKARI BANK LTD.	0.00	0.00	0	0.00	0.00	0	0.00	0.00
50		14.48		0	0.00	0.00	172	1.44	3.29
	WOMEN CO-OP BANK LTD.		33.04	0	0.00	0.00		0.00	0.00
E 7 4	GP PARSIK SAHAKARI BANK LTD.	1.08	28.89	U	0.00	0.00	0	0.00	0.00
52									
	CITIZEN CREDIT CO-OPERATIVE	25.33	70 70	0	0.00	0.00	140	27 02	22.00
52 53	CITIZEN CREDIT CO-OPERATIVE BANK LT SUB TOTAL	35.33 1141.44	28.70 29.58	0	0.00 0.00	0.00 0.00	140 4110	27.92 105.61	22.69 2.74

भारतीय स्टेट बैंक

State Bank of India

SLBC GOA : CONVENOR BANK-STATE BANK OF INDIA

Annexure 3.4.3

OUTSTANDING POSITION AS ON 30.06.2018 (Amount in									<u>t in Cro</u> res)	
SR. No.	Name of the Bank	ADVA	NCE TO SC	% of SC ADV to Total Adv	ADV/	ANCE TO ST	% of ST ADV to Total Adv		NCÈ TO MEN	% of WOMEN Adv to Total Adv
		NO	AMT	%	NO	AMT	%	NO	AMT	%
1	STATE BANK OF INDIA	207	2.32	0.06	3203	131.14	3.22	1863	257.38	6.31
2	ALLAHABAD BANK	12	0.05	0.21	12	0.14	0.57	53	4.07	17.06
3	ANDHRA BANK	37	0.77	0.45	15	0.12	0.07	216	8.38	4.92
4	BANK OF BARODA	0	0.00	0.00	0	0.00	0.00	0	0.00	0.00
5	BANK OF INDIA	80	2.88	0.18	162	6.07	0.39	18453	676.11	43.02
6	BANK OF MAHARASHTRA	31	0.46	0.17	62	0.67	0.25	520	13.68	5.06
7	CANARA BANK	0	0.00	0.00	516	4.75	0.26	14140	653.65	35.94
8	CENTRAL BANK OF INDIA	201	10.33	2.10	195	9.42	1.91	2260	72.49	14.73
9	CORPORATION BANK	109	3.14	0.27	32	0.84	0.07	3639	92.28	7.96
10	DENA BANK	130	1.10	0.37	21	0.58	0.19	176	16.26	5.46
11	INDIAN BANK	0	0.07	0.08	0	0.00	0.00	27475	8.66	9.29
12	INDIAN OVERSEAS BANK	186	10.84	2.80	253	13.98	3.61	2145	56.56	14.6
13	ORIENTAL BANK OF COMMERCE	14	1.14	0.40	0	0.00	0.00	386	28.41	9.85
14	PUNJAB & SIND BANK PUNJAB NATIONAL BANK	4	0.01	0.09	0	0.00	0.00	63 15	1.99	14.74
15	SYNDICATE BANK	0 235	0.00	0.00	0 296	0.00	0.00	15 321	2.50 3.12	1.3
16 17	UCO BANK	235	0.21	0.48	296	0.09	0.30	<u> </u>	12.86	23.9
17	UNION BANK OF INDIA	27	0.21	0.39	33	0.09	0.17	1216	44.04	9.3
19	UNITED BANK OF INDIA	27	1.50	2.94	0	0.00	0.12	79	5.13	10.04
20	VIJAYA BANK	12	0.54	0.19	11	0.00	0.00	476	11.25	3.9
20	IDBI BANK LTD.	12	0.00	0.19	0	0.00	0.02	64	7.57	5.20
21	SUB TOTAL	1323	37.77	0.30	4812	169.64	1.34	74121	1976.36	15.5
22	AXIS BANK LTD.	4	6.60	1.30	5	12.20	2.41	2024	0.93	0.10
23	CATHOLIC SYRIAN BANK LTD.	0	0.00	0.00	0	0.00	0.00	0	0.00	0.0
24	DCB BANK LIMITED	0	0.00	0.00	0	0.00	0.00	2	0.00	0.10
25	DHANALAXMI BANK LTD.	0	0.00	0.00	0	0.00	0.00	0	0.00	0.0
26	FEDERAL BANK LTD.	0	0.00	0.00	0	0.00	0.00	150	6.00	3.10
27	HDFC BANK LTD.	14	0.30	0.01	9	0.34	0.01	12520	195.68	8.69
28	ICICI BANK LTD	13	0.20	0.03	9	0.36	0.05	2530	181.12	25.58
29	INDUSIND BANK LTD.	49	0.16	0.03	13	0.51	0.09	2793	48.55	8.4
30	JAMMU & KASHMIR BANK LTD.	0	0.00	0.00	0	0.00	0.00	29	1.27	2.54
31	KARNATAKA BANK LTD.	17	0.18	0.11	2	0.05	0.03	1271	11.01	6.8
32	Karur Vysya Bank Ltd	0	0.00	0.00	0	0.00	0.00	2	0.14	0.28
33	KOTAK MAHINDRA BANK LTD.	0	0.00	0.00	0	0.00	0.00	29	1.17	1.44
34	RBL BANK LTD.	55	0.22	0.44	77	3.08	6.30	10221	27.68	56.70
35	SOUTH INDIAN BANK LTD.	0	0.00	0.00	0	0.00	0.00	0	0.00	0.0
36	YES BANK LTD.	0	0.00	0.00	0	0.00	0.00	0	0.00	0.00
37	Bandhan Bank	0	0.00	0.00	0	0.00	0.00	0	0.00	0.0
	SUB TOTAL	152	7.65	0.15	115	16.52	0.32	31571	473.55	9.3
	BICHOLIM URBAN CO-OP BANK	7			7					
38	LTD.	4	0.02	0.01	4	0.07	0.02	542	13.05	4.4
39	CITIZEN CO-OP BANK LTD,	0	0.00	0.00	0	0.00	0.00	109	15.71	17.7
40	GOA STATE CO-OP BANK LTD.	31	0.97	0.08	619	18.07	1.40	3118	102.08	7.9
41	GOA URBAN CO-OP BANK LTD.	7	8.52	1.60	5	0.17	0.03	1400	33.19	6.2
42	KONKAN MERCANTILE CO-OP BK	0	0.00	0.00	0	0.00	0.00	5	0.02	0.15
40	MADGAON URBAN CO-OP BANK		0.00	0.00		0.00	0.00	1000	7 72	
43	LTD.	1	0.00	0.00	0	0.00	0.00	1023	7.36	6.46
11	MAPUSA URBAN CO-OP BANK		0.00	0.00	_	0.00	0.00	750	07.0	4.04
44 45	LTD. NKGSB CO-OP BANK LTD.	0	0.00	0.00	0	0.00	0.00	250 0	3.70	4.0
45	PMC BANK LTD.	10	0.00	0.00	0	0.00	0.00	166	0.00 2.85	10.8
40	SARASWAT CO-OP BANK LTD.	10	0.09	0.35	0	0.00	0.00	100	0.00	0.0
47	SHAMRAO VITHAL CO-OP BANK	0	0.00	0.00	0	0.00	0.00	10	0.00	0.6
40	TJSB SAHAKARI BANK LTD.	0	0.00	0.00	0	0.00	0.00	29	1.62	1.0
50	APNA SAHAKARI BANK LTD.	0	0.00	0.00	0	0.00	0.00	32	0.30	0.4
50	WOMEN CO-OP BANK LTD.	0	0.00	0.00	0	0.00	0.00	93	0.30	1.9
52	GP PARSIK SAHAKARI BANK LT	0	0.00	0.00	0	0.00	0.00	93	0.85	0.0
52	CITIZEN CREDIT CO-OPERATIVE		0.00	0.00		0.00	0.00	U	0.00	0.00
53	BANK LIMITED	0	0.00	0.00	0	0.00	0.00	49	4.94	4.0
	SUB TOTAL	53	9.60	0.25	628	18.30	0.47	6826	186.16	4.82
	GRAND TOTAL	1528	55.02	0.25	5555	204.46	0.94	112518	2636.07	12.18

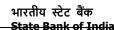
38



Annexure 3.4.4

	OUTSTANDIN	GOA ST G POSITION		.06.2018		(Amoun	t in Crores)
SR. No.	Name of the Bank	AGRIC	ECT ULTURE ANCE	% of DIRECT AGRI Adv to Total Adv	TOTAI ACCO		% of TOTAL NPA to Total Adv
		NO	AMT	%	NO	AMT	%
1	STATE BANK OF INDIA	4432	50.78	1.25	1408	24.13	0.59
2	Allahabad Bank	0	0.00	0.00	10	8.75	36.71
3	ANDHRA BANK	0	0.00	0.00	36	2.69	1.58
4	BANK OF BARODA	0	0.00	0.00	0	0.00	0.00
5	BANK OF INDIA	6969	127.75	8.13	1449	292.57	18.62
6	BANK OF MAHARASHTRA	231	7.71	2.85	380	53.53	19.78
7		13515	227.54	12.51	1189	70.32	3.87
8	CENTRAL BANK OF INDIA CORPORATION BANK	1480 1508	77.58 56.87	15.76 4.90	223 464	7.88 26.63	<u>1.60</u> 2.30
-		1508		4.90	464 180		2.30
10 11	DENA BANK INDIAN BANK	0	3.92 0.22	0.23	29	3.79 1.04	1.27
12	INDIAN OVERSEAS BANK	410	67.00	17.30	0	0.00	0.00
12	ORIENTAL BANK OF COMMERCE	0	0.00	0.00	0	0.00	0.00
14	PUNJAB & SIND BANK	0	0.00	0.00	15	0.00	1.32
15	PUNJAB NATIONAL BANK	0	0.00	0.00	15	15.76	8.41
16	SYNDICATE BANK	203	33.88	8.37	0	0.00	0.00
17	UCO BANK	23	0.32	0.59	4	2.61	4.86
18	UNION BANK OF INDIA	1145	120.60	25.61	262	26.07	5.54
19	UNITED BANK OF INDIA	0	0.00	0.00	61	1.94	3.80
20	VIJAYA BANK	387	5.01	1.77	0	0.00	0.00
21	IDBI BANK LTD.	59	0.54	0.38	13	1.04	0.72
	SUB TOTAL	30482	779.72	6.14	5738	538.94	4.24
22	AXIS BANK LTD.	0	0.00	0.00	85	0.25	0.05
23	CATHOLIC SYRIAN BANK LTD.	1271	5.41	10.70	9	0.16	0.32
24	DCB BANK LIMITED	5	0.00	0.66	0	0.00	0.00
25	DHANALAXMI BANK LTD.	0	0.00	0.00	0	0.00	0.00
26	FEDERAL BANK LTD.	446	3.91	2.02	13	0.50	0.26
27	HDFC BANK LTD.	1241	20.15	0.89	1132	8.28	0.37
28	ICICI BANK LTD	981	12.51	1.77	0	0.00	0.00
29		652	16.52	2.88	0	0.00	0.00
30 31	JAMMU & KASHMIR BANK LTD. KARNATAKA BANK LTD.	0	0.00 15.19	0.00 9.49	22 27	21.59 1.28	43.24 0.80
32	Karur Vysya Bank Ltd	0	0.00	0.00	33	3.56	7.41
33	KOTAK MAHINDRA BANK LTD.	0	0.00	0.00	0	0.00	0.00
34	RBL BANK LTD.	1481	17.29	35.40	2	0.00	0.00
35	SOUTH INDIAN BANK LTD.	0	0.00	0.00	4	3.73	6.26
36	YES BANK LTD.	0	0.00	0.00	3	0.10	0.03
37	BANDHAN BANK	0	0.00	0.00	0	0.00	0.00
-	SUB TOTAL	7899	90.97	1.79	1330	39.45	0.77
38	BICHOLIM URBAN CO-OP BANK LTD.	2	0.09	0.03	684	20.71	6.98
39	CITIZEN CO-OP BANK LTD,	7	0.45	0.51	22	4.93	5.56
40	GOA STATE CO-OP BANK LTD.	3944	69.05	5.35	252	33.33	2.58
41	GOA URBAN CO-OP BANK LTD.	0	0.00	0.00	697	108.69	20.41
42	KONKAN MERCANTILE CO-OP BANK LTD.	0	0.00	0.00	0	0.00	0.00
43	MADGAON URBAN CO-OP BANK LTD.	0	0.00	0.00	202	23.53	20.65
44	MAPUSA URBAN CO-OP BANK LTD.	0	0.00	0.00	1151	29.59	32.45
45	NKGSB CO-OP BANK LTD.	0	0.00	0.00	38	37.54	16.57
46	PMC BANK LTD.	0	0.00	0.00	52	1.41	5.36
47	SARASWAT CO-OP BANK LTD.	0	0.00	0.00	0	0.00	0.00
48	SHAMRAO VITHAL CO-OP BANK LTD.	0	0.00	0.00	0	0.00	0.00
49	TJSB SAHAKARI BANK LTD.	0	0.00	0.00	8	0.86	0.58
50	APNA SAHAKARI BANK LTD.	0	0.00	0.00	0	0.00	0.00
51	WOMEN CO-OP BANK LTD.	0	0.00	0.00	189	1.84	4.19
52	GP PARSIK SAHAKARI BANK LTD.	0	0.00	0.00	5	0.19	5.04
53	CITIZEN CREDIT CO-OPERATIVE BANK Ltd SUB TOTAL	3955	0.64 70.24	0.52 1.82	0 3300	0.00 262.63	0.00 6.81
	GRAND TOTAL	2322	70.24	1.02	5500	202.03	10.01

SLBC GOA : CONVENOR BANK-STATE BANK OF INDIA GOA STATE



b. Discussion on lending towards government sponsored schemes (DAY-NRLM, DAY-NULM, MUDRA, Stand-Up India, PMEGP etc.) and impact of these Schemes.

			Position as on 30.06.2018					
<u>s</u>	Scheme	Target	Sponsored	Sanctione	Rejecte	Pending		
1.	PMEGP-DIC	100	16	4	4	8		
2.	PMEGP-KVIC	42	00	00	00	00		
3.	PMEGP-KVIB	100	20	3	5	12		
	PMEGP TOTAL	242	36	7	9	20		
4.	NULM	300	0	0	0	0		
5	NRLM	*	00	00	00	00		
6	PMAY	*	00	00	00	00		

1. Government Sponsored Schemes

*Targets not available

2. Pradhan Mantri MUDRA Yojana (PMMY)

Under the PMMY, there are 3 types of loans i.e. Shishu, Kishore and Tarun. Achievement as on 30.06.2018 for the State of Goa under all three categories of loans is given below:

	(Rs. In Crores)							
9	Shishu	Kisl	hor	Tarun		Total		
(upto	Rs.50,000)	(Rs.50,001 to		(Rs.5 lac to				
		Rs.5 lac)		Rs.10 lac)				
No.	Disbursed	No. of	Disbursed	No. of	Disbursed	No.	Disbursed	
of	Amt.	A/cs	Amt.	A/cs	Amt.	of	Amt.	
A/cs						A/cs		
2,652	185.57	1,926	42.75	475 28.54		5,519	256.86	

3. Stand Up India (SUI)

Government of India has formally launched Stand Up India Scheme on 05.04.2016 to facilitate bank loans between Rs. 10 lac to Rs.1 Crore to at least one Scheduled Caste (SC) OR Scheduled Tribe (ST) borrower and at least one woman borrower per bank branch for setting up a new enterprise, also known as a Greenfield Enterprise.

Progress under Stand Up India as on 30.06.2018 for the State of Goa is as under:

			(Rs. In Crores)
	No. Of Accounts	Limit sanctioned	Outstanding
Sanctioned	42	7.06	
Disbursed	11	1.77	16.72

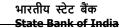
SRI

4. Atal Pension Yojana (APY)

With a view to bring the economically disadvantaged section of the society in the organized sector within pension fold or old age income security coverage. Government of India had launched Atal Pension Yojana in May 2015. In order to expand the outreach of APY across the country, banks and post offices are involved in the registration of subscribers under APY. As on date more than 1 crore subscribers have been registered under the scheme.

NLOO REG NO	APY SP NAME	for Q 1 -FY 2018-19	Below data is provided for since inception to June 2018
7001750	CANARA BANK	820	4884
7000652	CENTRAL BANK OF INDIA	287	1378
7002015	STATE BANK OF INDIA	103	2102
7001772	ORIENTAL BANK OF COMMERCE	91	717
7001761	VIJAYA BANK	87	805
7002004	SYNDICATE BANK	87	946
7001982	DENA BANK	62	653
7000803	Axis Bank National Processing Centre - I	37	853
7001540	KARNATAKA BANK LIMITED	35	446
7001945	IDBI BANK LTD	28	200
7000965	HDFC BANK LTD	23	2,571
7001783	INDIAN OVERSEAS BANK	23	718
7001864	UNITED BANK OF INDIA	17	64
7001886	BANK OF MAHARASHTRA	16	233
7001971	ANDHRA BANK	13	237
7000825	ICICI BANK LIMITED	12	205
7001912	UNION BANK OF INDIA	12	793
7001934	CORPORATION BANK	11	2,293
7001816	BANK OF INDIA	6	1,299
7001820	BANK OF BARODA	5	1,547
7001831	INDIAN BANK- BANKING OPERATIONS DEPT	3	381
7001875	UCO BANK	3	195
7001584	RBL BANK LIMITED	1	6
7001805	ALLAHABAD BANK	1	78
7002866	KOTAK MAHINDRA BANK	1	10
7004141	DEPARTMENT OF POSTS MINISTRY OF COMM AND IT	1	61
7001794	PUNJAB NATIONAL BANK	0	308
7000663	PUNJAB AND SIND BANK	0	65
7001120	YES BANK LIMITED	0	35
7001746	THE SOUTH INDIAN BANK LTD MARKETING DEPARTMENT NPS CELL	0	23
7001492	THE FEDERAL BANK LTD	0	22
7001735	THE JAMMU AND KASHMIR BANK LTD	0	15
7001691	THE KARUR VYSYA BANK LTD	0	10
7001455	THE CATHOLIC SYRIAN BANK LIMITED	0	9
7001525	DHANLAXMI BANK LIMITED	0	9
7002273	PUNJAB & MAHARASHTRA CO-OPERATIVE BANK LIMITED	0	9
7001035	INDUSIND BANK LIMITED	0	4
7001573	DCB BANK LIMITED	0	3
	Grand Total	1785	24187

ATAL PENSION YOJANA SUBSCRIBERS IN GOA STATE DURING THE FY 2018-19



c. Flow of credit to MSMEs and for affordable housing

Flow of credit to MSMEs

Detailed report is attached herewith as Annexure 3.3.3

Flow of credit for affordable housing

Detailed report is attached herewith as Annexure 3.3.4

d. KCC LOAN, Crop Insurance under PMFBY


Detailed report on KCC / Crop loan is attached herewith as Annexure 3.3.1

e. Grant of Education loans

Detailed report is attached herewith as Annexure 3.3.3

f. Progress under SHG – bank linkage

	SLBC GOA : CONVENOR BANK-STATE BANK OF INDIA							
		GO	A STATE					
As on 30.06.2018								
Sr.	Name of the Devis	SELF	HELP GROUI	P DATA DURING (OUTSTANDI		QUARTER		
No.	Name of the Bank	No. of SHGs	Dep. Of SHGs	No. of SHGs linked	Limits sanctioned	Credit outstanding (lacs)		
1	STATE BANK OF INDIA	205	5.88	174	300.00	257.00		
2	ANDHRA BANK	4827	2842.72	0	0	0.00		
3	BANK OF BARODA	712	192.46	43	81.65	81.65		
4	BANK OF MAHARASHTRA	155	42.81	12	30.30	16.14		
5	CANARA BANK	536	122.18	476	524.00	0.00		
5	DENA BANK	256	58.44	32	53.76	9.33		
7	INDIAN BANK	38	18.26	02	1.00	0.00		
8	INDIAN OVERSEAS BANK	150	138.00	116	207.50	553.00		
9	SYNDICATE BANK	0	0	12	0.07	8.23		
10	UNION BANK OF INDIA	245	58.01	109	202.92	134.71		
11	UNITED BANK OF INDIA	8	2.05	0	0.00	0.00		
	SUB TOTAL	7132	20762.81	974	1412.54	1060.06		
12	FEDERAL BANK LTD.	3	1.59	0	0	0.00		
13	HDFC BANK LTD.	129	332.48	208	184.00	516.07		
	SUB TOTAL	132	334.07	208	184.00	516.07		
14	GOA STATE CO-OP BANK LTD.	3719	1085.63	391	1374.02	6.25		
15	MAPUSA URBAN CO-OP BANK LTD.	22	2.19	0	0	0.00		
	SUB TOTAL	3744	1087.88	391	1374.02	6.25		
	GRAND TOTAL	11008	22184.77	1573	2970.56	1582.38		



भारतीय स्टेट बैंक — State Bank of India

Agenda No.4

DOUBLING FARMERS' INCOME BY 2022 – MEASURES

Doubling farmer's income by 2022 is a goal established by the Hon'ble Prime Minister of India. The Ministry of Agriculture adopted the mission in September 2017.

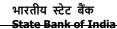
A representative from Agriculrural Technology Management Agency (ATMA) attended BLBC meetings and informed following:

Mobilization of Common Interest Groups, Farmers Interest Groups has been taken up by ATMA (North). These groups have been imparted traininng under value addition in jackfruit. Jackfruit which is available in abundance in Goa could be put to use by making value addition. Different items such as jackfruit chips, jam, syrup, cutlet, jackfruit xacuti etc (about 50 items) can be prepared by Comman Interest Group (CIG), Farmer Interest Group (FIG). These groups could be financed by the Banks towards purchasing required equipments for processing.

Individual farmers can engage in the activities such as crab culture, piggery, backyard poultry, honey production etc.

Targets of camps for Banks with Agri. & Animal Husbandry Dept., were given during BLBC to creat awareness among farmers.

Sr. No.	Activity Planned	Area
1	Farmers's Meet	Pirna village in Bardez Block Cansaulim in Mormugao Block Chandor / Paroda in Quepem Block
2	Dairy Meet	Pirna village in Bardez Block Velsao village in Mormugao Block Adne village in Quepem Block
3	Fisheries	Vasco in Mormugao Block



24

Agenda No.5

CD Ratio, Review of Districts with CD Ratio below 40% and working of Special Subcommittees of DCC (SCC)

a. List of Banks where CD ratio is below 40%

	r		(Amt in	Crores)			
Sr. No.	Name of the Bank	DOMESTIC DEPOSITS	NRE DEPOSITS	TOTAL DEPOSITS		OTAL ANCES	Credit Deposit Ratio
		AMT	AMT	AMT	NO.	AMT	%
	PUBLIC SECTOR BANKS						
1	STATE BANK OF INDIA	11129.18	4322.46	15451.64	52836	4075.92	26.38
2	BANK OF BARODA	2605.86	1358.63	3964.50	9152	438.09	11.05
3	BANK OF INDIA	5850.47	1169.63	7020.10	29158	1571.49	22.39
4	DENA BANK	1183.84	381.42	1565.26	1612	297.65	19.02
5	ORIENTAL BANK OF COMMERCE	685.44	39.34	724.77	1785	288.35	39.78
	PRIVATE BANKS						
6	AXIS BANK LTD.	1472.16	0.00	1472.16	0	506.04	34.37
7	DCB BANK LIMITED	2.77	0.00	2.77	243	0.18	6.60
8	DHANALAXMI BANK LTD.	8.74	0.42	9.16	96	2.19	23.86
9	FEDERAL BANK LTD.	278.42	728.53	1006.95	5526	193.49	19.22
10	HDFC BANK LTD.	4903.77	1547.79	6451.56	99742	2252.84	34.92
11	ICICI BANK LTD	1873.13	0.00	1873.13	14984	708.15	37.81
12	KARNATAKA BANK LTD.	478.32	67.40	545.72	3892	160.09	29.34
13	KOTAK MAHINDRA BANK LTD.	210.27	0.00	210.27	350	81.31	38.67
	CO-OPERATIVE BANKS						
14	MAPUSA URBAN CO-OP BANK LTD.	361.96	0.00	361.96	4879	91.19	25.19
15	GP PARSIK SAHAKARI BANK LTD.	17.25	0.01	17.27	141	3.75	21.71

b. Working of Special sub-committees of DCC (SCC)

Lead District Managers are requested to apprise the house about Working of Special Subcommttees of DCC (SCC)

Special Sub-committee on improvement of CD ratio was formed

District	Constituted on	Meeting convened on
North Goa	14.05.2018	24.05.2018, 17.08.2018
South Goa	07.09.2018	19.09.2018



Position of NPAs in respect of Schematic lending, Certificate Cases and Recovery of NPAs

Presently MIS formats of Reserve Bank of India have no provision of data pertaining to NPAs in respect of Schematic lending, Certificate Cases and Recovery of NPAs.

As such, requisite data is not available and is not being collected / monitored. We request Reserve Bank of India to include the same in MIS formats so that the same can be uniformly collected and monitored.

In this regard, we also request all the concerned sponsoring agencies to upgrade their portal in respect of NPAs and recovery.

SR.NO.	PARTICULARS	March,2017	March, 2018
1	Gross NPA to Gross Advances	5.94%	4.10%
	Priority- Agri. & allied advances GNPA		
2	Ratio	4.11%	3.49%
3	Priority- MSE to GNPA ratio	17.01%	15.19%
4	Priority-Others to GNPA ratio	14.28%	14.73%
5	Priority-Advances to weaker sections	9.13%	8.76%

NPA IN MUDRA SCHEME

(Amt. in Crores) SHISHU KISHORE TARUN TOTAL OUTSTANDING NPA OUTSTANDING NPA OUTSTANDING NPA OUTSTANDING NPA NO. NO. NO. NO. NO. NO. NO. NO. OF OF OF OF OF OF OF OF A/CTS AMT. A/CTS AMT. A/CTS AMT. A/CTS. AMT. A/CTS AMT. A/CTS AMT. ACTS AMT. A/CTS AMT. 14701 214.06 422 4.11 11062 193.36 154 3.28 1992 123.11 71 3.6 27755 530.53 647 10.99 % 2.87 1.92 1.39 1.7 3.56 2.92 2.33 2.07



Review of restructuring of loans in natural calamity affected districts in the State, if any

As there is no natural calamity declared in the State of Goa, we have no information / data to report.



Discussion on Policy initiatives of the Central / State Government / RBI (industrial policy, MSME policy, Agriculture policy, Start-up policy etc.) and expected involvement of banks.

Information Technology Policy 2018 of Govt. of Goa

DEPARTMENT OF INFORMATION TECHNOLOGY **GOVERNMENT OF GOA**

INFORMATION TECHNOLOGY POLICY 2018 TECHNOLOGY

1. **Preamble**

The era of Information Technology (IT) companies providing high quality services at competitive price points, on account of labour arbitrage, is passé. Over the last few decades, IT/ITeS industry has emerged globally as a key driver of growth and is a large industry employing millions of people across the continents. The IT landscape has significantly changed in the last few years, and this change has transformed way IT companies can stay relevant in the future. Automation and robotics have changed the human capital landscape and are exercising enormous pressure on the work force to stay relevant. Software being available as a service, is making many established business models obsolete. Beneath this disruption, and uncertainty lies a promising future brimming with immense potential – it is that potential that this policy envisages to leverage.

The Government of Goa is determined to make Goa a powerhouse of technology innovation and disruption, by building a robust eco-system that makes Goa the first choice for investment in and expansion of high-end technology jobs of the future. To this effect, the Government will extend all possible support to high end technology companies to start their operations, and will serve as a partner in realising their strategic organization objectives.

Goa is a popular urban state with India's highest per-capita GDP, enviable human development indices, and unparalleled connectivity. Goa is right in the middle of the National Highway 48 stretch connecting Mumbai and Bengaluru. Goa houses the Mormugao port, one of India's major ports opening India's naval connectivity to the Middle East and the Atlantic. Goa has the Dabolim International Airport, and a second international Airport is under construction at Mopa. Goa has extensive road connectivity within the state, and railway connectivity to the rest of India.

Goa's cosmopolitan culture, robust infrastructure, quality manpower, picturesque landscape, clean environment and development orientation provides unparalleled quality of life; these factors not only make Goa an ideal base for established organizations to invest in and expand, but can also make it a strategic imperative to be in Goa. It is towards this objective that this policy has been drafted. This policy also supports the scaling-up of start-up companies into the next phase of growth. While the Government is keen on creating employment opportunities for Goans, the State is open to attracting the best and brightest technology talent from different parts of the world. The infusion of high end talent will have a positive effect on the state's economic growth, the state's skill quotient, and will enable local Goans become one of the most sought-after talent pool nationally and globally.

The Government is also keen on inviting Goan diaspora, who have successfully started their own ventures or are holding leadership responsibilities in leading multi-national organizations, to expand the footprints of their organization in Goa. The Government recognises that industry aligned education and skill development initiatives are vital for the transformation that the 47

भारतीय स्टेट बैंक State Bank of India

Government is committed to. Hence the Government is driving various initiatives to enhance the skill quotient of students and professionals, to make them technically competent to meet industry requirements.

In order to incentivise promising IT units to be established in Goa, the Government of Goa, on a case to case basis, can grant any exemption beyond the scope of this policy, to promising companies operating in areas that have high growth potential. Through this policy, the Government is also institutionalising a framework for on-boarding industry professionals from the private sector, into the Government set up, to enhance the implementation and delivery quotient of the IT Department. Building a lasting institutional framework that changes the technology landscape of Goa, and makes the state an attractive base for technology companies, involves a concentrated strategy and robust implementation. Based on the changing dynamics of the technology industry, entrepreneurs, human capital, and other aspects related to the start-up ecosystem, this policy will keep evolving and remain proactively responsive to put Goa on the global IT map.

2. Definitions

2 A. "IT Service" refers to the application of business and technical expertise to enable organizations in the creation, management and optimization of or access to information and business processes.

2 B. "IT Enabled Service (ITeS)" means the following business process outsourcing services provided mainly with the assistance or use of information technology, namely:—

- back office operations;
- call centres or contact centre services;
- data processing and data mining;
- insurance claim processing;
- legal databases;
- creation and maintenance of medical transcription excluding medical advice;
- translation services;
- payroll;
- remote maintenance;
- revenue accounting;
- support centres;
- website services;
- data search integration and analysis;
- remote education excluding education content development; or
- clinical database management services excluding clinical trials,
- but does not include any research and development services whether or not in the nature

of

contract research and development services;

2 C. "IT Industry" will include development, production and services related to IT Products, IT Software and IT service and ITeS.

2 D. "Existing Unit" means a Unit of IT Industry, which is registered or has established its operations in Goa and has already commenced its operations three years before the date of notification of this Policy

2 E. "New Unit" means a unit of IT Industry that is registered or has established its operations in Goa and plans to commence or commenced its operations after the notification of this policy. The unit that have started its operations prior to the notification of this policy and does not fall under the category of "Existing Unit" will also be considered as New Units.

2 F. "Expansion" means an existing unit taking up 'expansion', with investment more than 50% of its Investment on the date of initiating the expansion and commencing operations of the said expansion during the operative period of the policy and, which shall also have in-built implications of increase in additional employment by minimum 50% of existing employees.

2 G. "Commencement of Operations "or "Commercial Operation Date (COD)" A business may be regarded as having commenced operation when, started its first commercial activity and also produced its first bill of sale/service.

2 H. "Investment" refers to the net physical assets (investment minus disposals) within the measurement period. It does not account for the consumption (depreciation) of fixed capital, and also does not include land and building purchases.

2 I. "Resident of Goa" or "Goan Origin"

- Persons born in the State of Goa or
- Persons who are residents of the State for 10 years or more or
- Persons having at least one of the parents born in Goa or
- Spouse of a person covered under any of the conditions mentioned above.

2 J. "Goan Graduates" are defined as

2.J.1. Persons of Goan Origin who have successfully completed an IT related degree/diploma program from any educational institute.

2.J.2. Persons who have successfully completed an IT related degree/diploma program from any educational institute located in Goa.

2 K. "Freshers" means Goan Graduates who have been recruited by IT/ ITeS Units in Goa within the two years from the date of completion of their graduation.

2 L. "Smaller Business Units" are units that employ less than 50 IT professionals in Goa.

2 M. "Other Business Units" are units that employ between 50 and 200 IT professionals in Goa

2 N. "Mega Business Units" are units that employ in excess of 200 IT professionals in Goa.

2 O. "Direct Employees" means Employees who are on the payrolls of the unit and are directly involved in the production of IT goods or services.


2 P. "Goan Diaspora" are defined as any person who is/was "Resident of Goa" or of Goan Origin and who is working/settled abroad for at least a minimum period of 5 years.

2 Q. "Government" refers to the Government of Goa.

2 R. "Net Income" refers to the EBIT (Earnings before Interest & Taxes) of the unit during the financial year.

3. Vision

To create and nurture a globally competitive Information Technology ecosystem that powers the state's economic growth, and firmly establishes Goa as a preferred destination for investment in highend software products and service capabilities.



4. Mission

In order to realise the above stated vision, the Government of Goa has identified the following mission areas, which would act as vision catalysts.

- a) To make Goa a matchless human capital resources base for high end IT units.
- b) To attract and facilitate the setting up of at-least five mega business units by internationally reputed IT companies.
- c) To become the centre for investment and growth in the following key domain areas:
 - Internet of Things
 - Automation and Engineering
 - Data Science
 - Artificial Intelligence
 - Machine Learning
 - Robotics
 - 3-D Printing
 - Software Products
 - Virtual Reality/ Augmented Reality / Merged Reality
 - Block-chain
- d) To make Goa the first choice for any IT company planning investments or expansion in the key focus areas listed above.

5. Objectives

- a) To develop state-of-the-art infrastructure to provide for at least 8,000-10,000 working spaces.
- b) To provide economic support for early stage investment.
- c) To infuse technology-enabled real-world problem-solving skills into the Goan education system through collaboration between industry and academia.
- d) To actively support the development of 10,000 advanced IT skilled and employment ready Goans, and at least 500 such specialized professionals spanning across the domain areas listed under 4.c.
- e) To make advanced coding skills ubiquitous across the student population in Goa.
- f) To incentivize IT companies/units to employ female professionals.

g) To provide a hassle free and proactive governance and regulatory user experience for IT investors.

In order to meet the above mentioned objectives, the policy initiatives are classified into the following four key areas, for which the state will provide support:

- Infrastructure Development
- Fiscal Incentives
- Governance
- Human Resource Development.

भारतीय स्टेट बैंक — State Bank of India

The following pages of the document outline the support that the Government intends to provide in the above four areas.

6. State Support

6 A. Infrastructure Development

Through the following initiatives, the Government of Goa would provide world class infrastructure suitable for the establishment and development of Information Technology units

6.A.1. Government Developed Technology Park- IT Village

- a) The Government will develop a state-of-the-art Technology Park measuring a built-up area of at-least 15 lakh square feet; the park would provide work spaces for 8,000 –10,000 employees.
- b) Within the Technology Park, the Government would develop an IT Village, measuring approximately 4 lakh square feet. The IT village would provide for ready to move in plug and play facilities with a built-up area measuring approximately 1 lakh square feet.
- c) The park would use green technologies, and would be designed and developed as a facility matching the latest green technology parameters.
- d) The park would also have a solar farming power grid set-up for the purpose of generating power for captive consumption.
- e) Occupants of the park will be provided 100% power back-up, high speed internet, and other amenities.

6.A.2. PPP for IT Infrastructure Development

- a) In order to address specific and customised infrastructure needs of IT companies, infrastructure facilities will be developed through a transparent PPP model(s), depending on specific requirements.
- b) The Government, from time to time, will notify schemes for creation of land banks for further expansion of IT infrastructure.

6.A.3. Ready to move in IT Infrastructure

- a) For the immediate requirement of the industry, the Government would make available affordable warm shells or ready to move in plug-and-play office spaces on lease basis.
- b) For this purpose, the Government will use the PPP model facilitating lease of warm shells or ready to move in plug-and-play facilities from third party/(ies).

6 B. Fiscal Incentives

Through the following provisions and subsidies, the Government intends to render financial support to New and Existing Units investing or expanding in Goa.

6.B.1. Criteria

a) In order to avail the complete benefit of the incentives mentioned in this section, the following criteria of employees should be fulfilled as applicable.

51

Upto 30% of employees on rolls of the company as on last date of Financial Year or average fulltime equivalent -- 50% 30% to 60% employees on rolls of the company as on last date of Financial Year or average fulltime equivalent -- 75%

More than 60% employees on rolls of the company as on last date of Financial Year or average full-time equivalent -- 100%

b) To avail the incentives mentioned in this section, the employees must be on the payrolls of the unit (New or Existing) for at least 12 months.

c) The Units availing similar financial incentives under any other policy of the Government of Goa are not eligible for availing benefits under this policy.

6.B.2. Land/Built Up Area Rebate

- a) Purchase of Land for creating IT Office Space-A one-time rebate @ INR 40,000 per male employee (@ INR 50,000 per female employee) will be provided up to 60% of the cost of the land as determined by the Consideration Amount (value as defined in the Stamp Registration/ Sale Deed)
- b) Purchase of Built Up office space for IT operations A one-time rebate will be provided up to 20% of the cost of the space as determined by the Consideration Amount (value as defined in the Stamp Registration/ Sale Deed).
- c) A Unit can avail any one of the above mentioned rebate. In order to avail this rebate, the Units should have direct employment proportional to the built up space created at the rate up to 80 sq.ft. per employee. Direct employees should have been on the rolls of the unit for a minimum period of 12 months.
- d) For Existing Units, rebate may be claimed on transactions that are made up to 3 years prior to the notification of the policy. For New Units, rebate may be availed on transactions made post notification of the policy. Prescribed guaranties would be taken from the sponsors of the project for the rebate.
- e) This rebate will be reimbursed to the companies in three tranches post Commercial Operation Date or from date of notification of the policy whichever is later.
- f) The maximum rebate under this provision for land purchased would be INR 1.5 crore and for the purchase of Built up space would be INR 1 crore.

6.B.3. Lease Rental Subsidy

- a) All New & Existing Units can avail a rental/ Lease reimbursement on the built up office space lease /rent, up to50% of the Annual Lease Rentals (60% in cases where 30% or more of the employees are women) for a period of2 years.
- b) The above rebate is also applicable if the built up space is leased from GIDC/ any Government Agency.
- c) For the units availing land from GIDC/ any Government Agency, a reimbursement of the upfront lease premium (as per the Stamp Registration) paid by the unit shall be reimbursed as per the payment to the Allotment Agency. In addition, the annual lease rentals paid to the allotment can also be claimed post completion of one year of operation. This reimbursement would be provided for a period of 2 years.

d) In order to avail this benefit the unit should be operational for at least one year prior to the date of

applying for the incentive.

6.B.4. Capital Investment Subsidy

- a) Capital investments does not include investments made towards land and building, if any. Any New and Existing Unit can avail capital investment subsidy only if the unit has operated from the said office space for a period of more than 2 years.
- b) All New Units developing office spaces will be eligible for an investment subsidy up to 20% on the investments made during the policy period.
- c) An additional 10% subsidy on the investments made will be provided in case of establishment of Mega Business Units.
- d) An additional 10% subsidy on the investments will be provided for the establishment of office spaces for the industries identified as key focus areas for the Government (refer 4.c)
- e) All Existing Units, which qualify as Mega Units are also eligible for investment subsidy up to 20% of the capital investment incurred in the last 3 years prior to the date of notification of this policy.
- f) In case of any expansions, the units can avail the investment subsidy, provided it meets the criteria of the Expansion Unit.
- g) The maximum rebate under this provision would be as follows:
 - i. Smaller Business Units INR 10 Lakh
 - ii. Other Business Units INR 50 Lakh
 - iii. Mega Business Units INR 1 Crore
- h) In order to avail the complete benefit of the incentives the criteria of employees mentioned in 6.B.1 (b) would be applicable.

6.B.5. Registration & Stamp Duty Subsidy

All New and Existing Units shall be eligible for reimbursement of the stamp duty, such that the registration and stamp duty charges will not exceed INR 100/- and the excess amount paid to the authorities concerned will be reimbursed. This subsidy will be provided in full, at the end of two years from the start of commercial operations or from the date of Notification of the Policy; whichever is later.

6.B.6. Power Subsidy

- a) All Units operating in Goa will be provided 20% subsidy on power bills (only on the power charges, excluding any duty and taxes, but not on the total bill), subject to a maximum of INR 5 lakh per annum per Unit whichever is lower. The subsidy will be provided for a period of 3 years from the date of commencement of operations or from the date of notification of this policy whichever is later.
- b) Solar Power -All Units operating in Goa running on 100% solar energy will be eligible for a reimbursement of 10% of their capital cost of the installation of Solar Power Generation Unit subject to a maximum subsidy of INR 50 lakh. The unit should also be registered with Goa Energy Development Agency (GEDA) for production of solar power.



भारतीय स्टेट बैंक

6.B.7. Internet Subsidy

All New & Existing units can avail a 25% reimbursement on high speed bandwidth, subject to a maximum of INR 5 lakh per annum whichever is lower. The subsidy can be availed for a period of three years from the date of commencement of operations or from the date of notification of this policy whichever is later;

6.B.8. Salary Subsidy

- a) All New and Existing Units can avail a salary subsidy for Fresher's recruited during the operation period of the Policy. The subsidy would be provided as a matching grant to salary paid to Fresher's up to INR 10,000 per Fresher per month (INR 12,500 for female Fresher) for a period of 2 continuous years of operation post the notification of this policy.
- b) A recruitment assistance of INR 10,000 per Fresher will be provided to the Existing and New units that recruit through Campus recruitment from the educational institutes located in Goa. This incentive shall also be extended to startup units in Goa.

6.B.9. Patent Filing Reimbursement

All New and Existing Units located within Goa shall be eligible for a total reimbursement of up to INR25 lakh per unit for the expenses incurred towards filing of patents during the policy period. This incentive shall be provided in the form of reimbursement of up to INR2.5 lakh for every successful domestic patent, and up to INR5 lakh for every successful international patent.

6.B.10. Quality Certification Reimbursement

All New and Existing Units shall be eligible for a reimbursement of the cost of industry standard quality certification. This incentive may be claimed only once for any number of certifications acquired during the policy period. The maximum amount that may be availed under this reimbursement is capped at INR 5 lakh per unit.

6.B.11. Special Incentives for Smaller Business Units

- a) Marketing Support: A reimbursement of 50% of the exhibition rental cost for will be provided for participating in national/ international exhibitions, limited to 9 square metres of space, subject to approval by the Government.
- b) Performance Linked Grant: Units that record a growth of 15% y-o-y turnover for a period of any three consecutive years during the operation of the policy, will be provided a performance grant of 5% of the reported net income subject to a total cap of INR 25 lakh.
- c) Interest Subsidy: Interest subsidy on working capital loan will be provided, subject to a maximum of INR 5 lakh per annum, for a period of 3 years.

6.B.12. Encouragement to the Goan Diaspora to start business in Goa

- a) A 100% reimbursement of the lease rentals will be provided for a period of first 6 months of operations. Further, a reimbursement of INR 35 per sq. ft. or 80% of the total lease rentals; whichever is lower; will be provided up to a maximum period of 2 years.
- b) An additional10% investment subsidy on the capital investments as defined in section 6.B.4 shall be provided in case of units are owned by the Goan Diaspora.
- c) For availing this incentive, the company/ firms should satisfy all of the following conditions:

- h. Is registered in Goa
- ii. CEO / Head or the Majority Stakeholder(s) is a Goan Diaspora.
- iii. Hires minimum 15 employees and minimum 60% of those employees are of Goan Origin.

6.B.13. Special Incentive Allowance

- a) New and Existing Units would be provided with the following special incentive allowance once at the end of every three year period
 - i. Smaller Business Units: INR 50 lakh
 - ii. Other Business Units: INR 1 crore
- iii. Mega Business Units: INR 2 crore
- b) The minimum criteria to be met by the units to avail this special incentive allowance is as follows

Annual Growth >= 20%	-	pa for a period of 3 years
Employee Head Count (Goans or Goan Graduates)	-	>= 75% of the total employees
Female Employees	-	>= 60%
Employee Certification (6.D.1)	-	100% of the Goans
Quality Certification by the company (6.B.10)		- At least one during the Policy

period

6.B.14. Special Incentives to Multinational Technology Company

Any Multinational Technology Company having a minimum global turnover of minimum USD 2.5 billion dollars will be entitled for special package of incentives beyond the scope of the policy as decided by the Empowered Committee on a case to case basis. In addition, the Empowered Committee, on case to case basis may offer customised packages to companies that develop innovative solutions.

6 C. Governance

6.C.1. Exemption under Labour Laws

- a) All New and Existing Units can function 24x7x365, in three shifts.
- b) New and Existing Units would be exempted from inspections under all labour laws, barring inspections arising out of specific complaints. The New & Existing Units would be permitted to file self-certifications, to ensure compliance as per the labour laws.

6.C.2. Empowered Committee

- a) An Empowered Committee (EC) will be constituted at State level for guidance, approval of grants and for monitoring and encouraging New and Existing Units in the State.
- b) The EC shall be authority in deciding the incentives, which would be provided as per schemes defined in this policy.
- c) The EC would be responsible for expediting decisions on approvals of incentives to the New and Existing Units.



d) The EC shall consist of following members:

1	Hon'ble Chief Minister	Chairman
2	Hon'ble Minister for Information Technology	Vice-Chairman
3	Managing Director – GITDC	Member
4	Chairman – Info-Tech Corporation of Goa Ltd	Member
5	Chief Secretary	Member
6	Finance Secretary	Member
7	Secretary (Information Technology)	Member
8	Director (Department of Information Technology)	Member Secretary
9	Chairman – Economic Development Corporation	Member
10	Managing Director – Goa Electronics Limited	Member
11	Managing Director – Info-Tech Corporation of	Member
	Goa Ltd	
12	Four Industry representatives	Member

6.C.3. Goa IT Advisory Council

The Goa IT Advisory Council will act as an advisory body/ think tank which will provide industry relevant insights to the state Government. The Goa IT Advisory Council will be chaired by the Hon'ble Chief Minister and Co-Chaired by the Hon'ble IT Minister, and will comprise of members from the industry.

6.C.4. On-boarding of Industry Specialists

A dedicated arm of the Government, under the Department of Information Technology will be formed for the purpose of implementing this policy and realising the vision of creating and nurturing a world class Information Technology ecosystem that powers the state's economic growth, and firmly establishes Goa in the international IT industry map. It will consist of experienced and suitably competent professionals from the private sector.

6.C.5. Ease of Doing Business

a) **Single Window System:** As part of the Government of Goa's endeavour to promote EoDB in the state, the IT Department will support the Industries Department in developing a web based single-window portal for all types of investments in the state, with a special focus on Information Technology. The portal will enable registration of the IT units, facilitate two-way communication with the Government for updates and

reminders on regulatory matters, and access to the repository of information on all state level compliances that are required for the units. Through the single window portal, the Government will also provide a channel for the units to provide policy inputs to the Government.

b) **Time-bound Approvals:** Through the single window system, all decisions regarding incentive approvals and payments will be provided within 90 working days, subject to due compliance to the procedures by the applicant.

6 D. Human Capital Development

Goa has reputed technical institutes and engineering colleges. It is imperative to constantly create an environment that promotes quality education in emerging technologies and alignment with the specific needs of the industry. For this purpose, the following initiatives shall be introduced by the Government.

6.D.1. Certification Programs

- a) Goan IT Professionals can avail reimbursement upto 50% of the expenditure incurred for obtaining certifications for improving their employability.
- b) These Certifications should be by the vendors or by Authorised Training Partners of the Vendors. Department of IT would come up with the list of courses/ certifications (which would be updated from time to time) which can be considered for reimbursement under this scheme.
- c) Units providing training to the Goan IT Professionals as group through vendors or by Authorised Training Partners of the Vendors can avail reimbursement upto 50% of the expenditure incurred for obtaining certifications for improving their employability.

6.D.2. Industry Collaboration

- a) Through collaboration with industry, Centres of Excellence and industry sponsored Chairs will be established in institutes of higher education in Goa.
- b) Through industry collaboration and extended learning programs, efforts will be made to promote the skill levels, industry compatibility and teaching proficiency of the faculty members.
- c) Every year, up to 10 teachers from technical colleges in Goa, will be sent to centres of excellence within the country or abroad, to undertake advanced learning academic certification programs.

6.D.3. Training Programs for the Students

- a) The Government would enhance the skill quotient of students passing out from technical institutes in Goa by infusing technology-enabled real-world problem-solving and coding skills by fostering collaboration between industry, Goa University, NASSCOM, Ministry of Skill Development (Government of India), and Institutes of excellence such as IITs.
- b) The Government will open avenues for skill development through enrolment in Massive Open Online Courses (MOOCs); students would be suitably rewarded for obtaining industry relevant and advanced technical skills though MOOCs.
- c) The Government, from time to time, will introduce programs such as trainings, knowledge sharing camps, and/or national and international learning tours in collaboration with technical institutes and industry specialists to promote advanced IT skills amongst the student population passing out of technical institutes in Goa.

7. Other Aspects

7.A.1. This policy shall remain in operation for a period of five years from the date of notification in the official gazette.

7.A.2. New and Existing Units availing similar financial incentives under any other policy of the Government will not be eligible for availing benefits under this policy.

7.A.3. The Department of Information Technology will issue detailed implementation guidelines in consultation with the Departments concerned in order to achieve the goals and objectives of this policy.

57

7.A.4. In case of any doubt/ambiguity/lack of clarity regarding the meaning or interpretation of the any of the provisions of the policy stated above, which may arise during the implementation of the policy, the same shall be clarified in terms of the contents of the Preamble, Vision, Mission, and Objectives stated above.

7.A.5. In case of any disagreement regarding meaning/implementation of any of the provisions of the policy, the same shall be decided by the Empowered Committee and the decision of the Government in this regard shall be final and binding on all parties.

7.A.6. In the event of any of the information, in whole or in part, provided by any unit to avail the incentives under this policy is found to be false, misleading, or misrepresenting any facts in any manner whatsoever, the said unit will return any amount received as incentives along with an interest @ 18% per annum from the date of disbursal to the date of return. Provided further that such unit shall be debarred from availing any incentives under any policy and/ or schemes implemented by the Government in future.

7.A.7. In case of any dispute between Government and any Unit, the decision of Chairman of the Empowered Committee is final.

7.A.8. The Policy is subject to the legal jurisdiction of Goa regarding any matters concerning with the incentives mentioned. The incentives shall be governed by the Indian Laws in Force and any proceedings relating to this policy shall be filed or taken by the unit to a Court of Law only in Goa.

7.A.9. The provisions contained in this Policy and the Schemes framed there under shall not be treated as binding representations or assurances on the part of the Government and in the event of non – implementation of any such provisions by the Government, the doctrine of promissory estoppels shall not be applicable against the Government.

х-х-х



Agenda No.9

Discussion on improving Rural Infrastructure / credit absorption capacity

- a. Any large project conceived by the State Govt. To help improve CD Ratio.
- b. Explore the Scope of State-specific potential growth areas and the way forward-choosing partner banks.
- c. Discussion on findings of region-focused studies, if any and implementing the suggested solutions.
- d. Identification of gapsin Rural and Agriculture Infrastructure which need financing (Rural Godowns, Solar Power, Agro processing, Horticulture, Allied Activities, Agri-marketing etc.)



भारतीय स्टेट बैंक State Bank of India

Agenda No.10

Efforts towards skill development on mission mode partnering with KVK, Horticulture Mission, National Skill Development Corporation, ASCI, etc., including a review of functioning of RSETIS.

The National Skill Development Mission

The National Skill Development Mission was approved by the Union Cabinet on 01.07.2015 and officially launched by the Hon'ble Prime Minister on 15.07.2015 on the occasion of World Youth Skills Day. The Mission has been developed to create convergence across sectors and Statesin terms of skill training activities. Further, to achieve the vision of "Skilled India', the National Skill Development Mission would not only consolidate and coordinate skilling efforts, but also expedite decision making across sectors to achieve skilling at scale with speed and standards. It will be implemented through a streamlined institutional mechanism driven by Ministry of Skill Development and Entrepreneurship (MSDE).

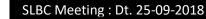
Key institutional mechanisms for achieving the objectives of the Mission have been divided into three tiers, which will consist of a Governing Council for policy guidance at apex level, a Steering Committee and Mission Directorate (along with an Executive Committee) as the executive arm of the Mission. Mission Directorate will be supported by three other institutions. National Skill Development Agency (NSDA), National Skill Development Corporation (NSDC), and Directorate General of Training (DGT) – all of which will have horizontal linkages with Mission Directorate to facilitate smooth functioning of the National Institutional mechanizm.

Seven sub-missions have been proposed initially to act as building blocks for achieving overall objectives of the Mission. They are:

- 1. Institutional Traning,
- 2. Infrastructure,
- 3. Convergence,
- 4. Trainers,
- 5. Overseas Employment,
- 6. Sustainable Livelihoods,
- 7. Leveraging Public Infrasture..

Agricultural Technology Management Agency (ATMA)

The ATMA at district level would be increasingly responsible for all the technology dissemination activities. It would have linkage with all the line departments, research organizations, non-governmental organizations and agencies associated with agricultural development in the district. Research and Extension units within the project districts such as ZRS or substations. KVKs and the Key line Departments of Agriculture. Animal Husbandry, Horticulture and Fisheries etc., would become constituent members of ATMA. Each Research Extension unit would retain its institutional identity and affiliation but programme and procedures concerning district-wise activities would be determined by ATMA Governing Board to be implemented by its Management Committee (MC).



भारतीय स्टेट बैंक State Bank of India

Aims and Objectives of ATMA

- To identify location specific needs of farming community for farming system based agricultural development.
- To set up priorities for sustainable agricultural development with a farming systems approach.
- To draw plans for production based system activities to be undertaken by farmers / ultimate users,
- To execute plans through line departments, training institutions, NGOs, farmers organizations and allied institutions,
- To coordinate efforts being made by various line departments, NGOs, farmers organizations and allied institutions to strengthen research extension-farmers linkages in the district and to promote collaboration and coordination between various State funded technical departments,
- To facilitate the empowerment of farmers / products through assistance for mobilization, organization into associations, cooperatives etc., for their increased participation in planning, marketing, technology dissemination and agro-processing etc.,
- To facilitate market interventions for value addition to farm produce.

Steps taken for improving land records, progress in digitization of land record and seamless loan disbursement.

The Digital India Land Records Modernization Programme (DILRMP) is launched by Government of India in August 2008, aimed to modernize management of Land records, minimize scope of land / property disputes, enhance transparency in the land records maintenance system and facilitate moving eventually towards guaranteed conclusive titles to immovable properties in the country. The major components of the programme are computerization of all land records including mutations, digitization of maps and integration of textual and spatial data, survey / re-sirvey and updaton of all survey and settlement records including creation of original cadastral records wherever necessary, computerization of registration and its integration with the land records maintenance system, development of core Geospatial Information System (GIS) and capacity building.

The main objective of the DILRMP is based on four basic principles:

- 1. A single window to handle land records (including the maintgenance and updating of textual records, maps, survey and settlement operations and registgration of immovable property),
- 2. The mirror principle, which refers to the fact that cadastral records mirror the gound reality,
- 3. The curtain principle which indicates that the record of title is a true depiction of the ownership status, mutation is automated and automatic following registration and the reference to past records is not necessary.
- 4. Title insurance, which guarantees the title for its connectness and indemnifies the title holder against loss arising on account of any defect therein.

Clear land titles will ease a lot of constraints – from making it easier for the poor to borrow from the formal financial sector to easing commercial land acquisition for infrastructure projects instead of the misuse of eminent domain.



Agenda No.12

Sharing of success stories and new initiatives at the district level that can be replicated in other districts or across the State

Brief information of the successful borrower financed under Pradhan Mantri Mudra Yojana (PMMY) by Bank / NBFC / MFI

Success Story of MUDRA borrower received from Bank of India

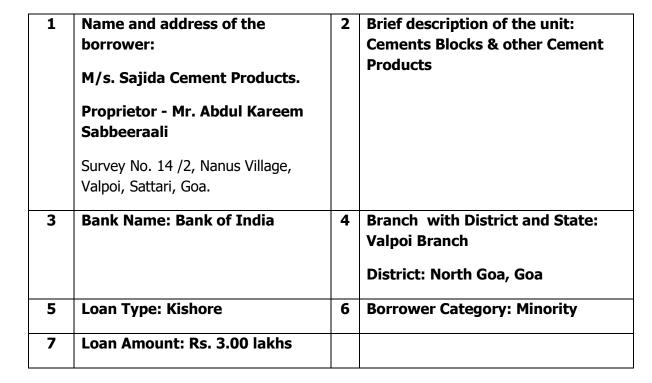
1) Photograph of the unit along with beneficiary of high resolution



2)

Individual photograph of high resolution :





Title of the story

> Back ground about the promoter / beneficiary:

Mr. Abdul Kareem Sabbeeraali resident of H. no. 51/143/B, ward no, 05, Nanus, Valpoi, Sattari, Goa. Mr. Abdul Kareem Sabbeeraali in Business of making and then selling of all types of Cement Blocks and other Cement Products in Valpoi, Goa from last 10 years in the name of M/s. Sajida Cement Products having monthly sales of Rs. 40,000/- and income of around Rs. 15,000/-. His business was limited in local market of Valpoi earlier. He wanted to expand his business in other parts of Goa on the basis of hard work done by him.

How did he or she got the information about Pradhan Mantri Mudra Yojana (PMMY):

Mr. Abdul Kareem Sabbeeraali visited our Valpoi Branch and enquired about loan for expansion of his business by purchase of additional stock of Cement Bags required for making and then selling of Cement Blocks & other Cement Products in Valpoi area and other parts of Goa.

We explained him the benefits of Mudra scheme to Mr. Abdul Kareem Sabbeeraali with special emphasis on "Loan without Collateral Security" and "Guarantor".

- भारतीय स्टेट बैंक — State Bank of India
- Details about the business including products / services offered by the unit: All types of Cement Blocks and other Cement Products.

> The success achieved:

For expanding business Mr. Abdul Kareem Sabbeeraali was in need of Rs. 3.00 lacs so that he can purchase stock of Cement Bags regularly and increase production of Cement Blocks and other Cement Products.

Branch assessed his proposal and was satisfied with his projections and income. Mr. Abdul Kareem Sabbeeraali was sanctioned Rs. 3.00 lakhs under Mudra Scheme – Kishore category for purchase of stock of Cement Bags.

Due to this, Mr. Abdul Kareem Sabbeeraali has also opened another workshop where Cement Bricks and other Cement Products are made.

At present the value of stock in his business is around Rs. 5.00 lacs.

Monthly Sales is around Rs.80,000/- and average monthly income is around Rs.30,000/-. The timely help under Mudra Scheme helped Mr. Abdul Kareem Sabbeeraali in expansion of his business and increase his income level.

> No. of Employment generated: About 8 labors.



Agenda No.13

Discussion on Market Intelligence Issues.

a. Ponzi Schemes / Illegal Activities of Unincorporated Bodies / Firms / Companies Soliciting Deposits from the public.

A ponzi scheme is a form of fraud in which a purported businessman lures investors and pays profits to earlier investors using funds obtained from newer investors. Investors may beled to believe that the profits are coming from product sales, or other means, and remain unaware that other investors are the source of apparent profits. A Ponzi scheme is able to maintain the illusion of a sustainable business as long as most of the investors do not demand full repayment and are willing to believe in the non-existent assets that they are purported to own, and there continues to be new investors willing to contribute new funds.

b. Banking related Cyber frauds, phishing, etc.

Bank fraud is the use of potentially illegal means to obtain money, assets, or other property owned or held by a financial institution, or to obtain money from depositors by fraudulently posing as a bank orother financial institution. In many instances, bank fraud is a criminal offence. While the specific elements of particular banking fraud laws vary depending on jurisdictions, the term bank fraud applies to actions that employ a scheme or artifice, as opposed to bank robbery or theft.


c. Instances of usurious activities by lending entities in the area, cases of over indebtedness.

Since the development of the original microcredit methodology, the poor have been declared bankable and increasingly even profitable bank clients. While microfinance products and lending methodologies vary significantly on the ground, micro lending has become scalable due to cost efficient operating models and due to risk management methodologies that ensured high repayment rates. But at the same time, this methodology has caused over indebtedness of the customers which resulted in several microfinance markets have undergone crises. Preventing loans to dishonest borrowers and giving borrowers strong reason to repay these mechanisms are safeguards against strategic default by borrowers who are unwilling to repay.

d. Credit related frauds by borrower groups, etc.

The rising trend in loan related frauds in the financial sector is a matter of serious concern. The issues relating to prevention, early detection and reporting of frauds has been looked into by an Internal Working Group (IWG) of the RBI which also held wide ranging consultations with various banks and other stakeholders. It is imperative on the part of the bank to report fraud of Rs. 1 lac and above to Fraud Monitoring Cell and in turn it will report it to IBA. IBA circulates modus operandi of these fraud cases to member banks regularly to take suitable Ipreventive measures proactively.

With respect to above issues, the house is open for discussion.



1. Issues remained unresolved at DCC / DLRC meetings.

Appointment of BC at Surla village in North Goa District by the Bank of India.

Attendance level of DLRC Meeting:

भारतीय स्टेट बैंक

State Bank of India

North Goa -- 18 absent out of 50 banks

South Goa -- 6 absent out of 53 banks

2. The quarterly meetings of Steering Sub Group of SLBC Goa for the June, 2018 quarter were held as under:

Sr.No.	Steering Sub Group	Date of Meeting
1	Priority Sector Lending	12.09.2018
2	Self Helf Group	12.09.2018
3	Govt. Sponsored Schemes	12.09.2018
4	Financial Inclusion	12.09.2018

Action points imerged in the Sub-committee Meetings:

- a. Meetings of Banks which are having priority sector advances less than 40% to be called to discuss the strategy to improve lendings in priority sector.
- b. Sub committee meetings to be held by last day of succeeding month.
- c. Banks not submitting their data by 25th, to be reported to their General Manager.
- d. Action points by Banks for achieving ACP targets, sub targets to be discussed in the meetings.
- e. Tour programmes of NGO's who are involved in data collection of SHGs to be advised to he controllers of respective Banks, so that they will inform the Branch Managers of Branches to give cooperation.
- f. Performance of Financial Literacy Centres to pick up.
- g. Opening of new FLCs by Canara Bank to be expedited.
- h. KCC cardhikders to be financed by Banks.



Timely submission of data by Bank, adhering to the schedule of SLBC Meeting

भारतीय स्टेट बैंक

State Bank of India

Timely submission and compilation of data is a pre-requisite for meaningful discussions. SLBC has to follow up with member banks and Lead District Managers (LDMs) for submission of data. All modes like e-mails, telephone calls, SMS are used and a lot of invaluable man hours are needed to be invested for the same.

A such, all LDMs and member banks are requested to submit data pertaining to regular periodic returns on the SLBC Portal within the stipulated time schedule to enable Convener bank to consolidate it for onward submission to the Central / State Government and Reserve Bank of India.

The percentage of submission of LBRs as on 30.09.2017, 31.12.2017, 31.03.2018 and 30.06.2018 as under:

Type of Returns	As on 30.09.17	As on 31.12.17	As on 31.03.18	As on 31.06.18
LBR 2/U2	99.00%	99.00%	99.00%	99.00%
LBR 3/U3	99.00%	99.00%	99.00%	99.00%

The position of online submission of various Lead Bank data has improved substantially during the quarter as compared to previous quarter but the quality of data submission needs to be improved. All the member banks are requested to take up the matter at appropriate level in their banks and ensure 100% Data submission, timely and accurate.

REVAMPED SCHEME

1 Bank heads to confirm whether data required by LBS can be generated from CBS and generated in Excel format.

2 Lead Bank to confirm whether SLBC portal has facility to upload data generated in excel format by Banks.

3 Minimal human intervention on data going forward.



Agenda No.16

Other Issues

SLBC Meeting – Agenda issues for discussion

- 1. Reserve Bank of India vide letter No. PNJ.FIDD. 21/04.01.001/2018-19 dated 11.07.2018 advised to include the IBA letter No. SB.RBI.DBT.2017-18/3027 dated 21.06.2018 for discussion in the SLBC Meeting. (copy of IBA letter enclosed as **Annexure 16.01**)
- Reserve Bank of India vide letter No. PNJ.FIDD.26/04.01.001/2018-19 dated 19.07.2018 advised to include Government of India, Department of Financial Services, New Delhi letter No.FI-8/11/2018-AC dated 30.07.2018 regarding Enabling farmers access to easy liquidity on sale of agriculture produce for discussion in the SLBC Meeting. (copy of GOI letter eclosed as **Annexure 16.02**)
- 3. Reserve Bank of India vide letter No. PNJ.FIDD.68/04.01.001/2018-19 dated 06.09.2018 advised to discuss the issues regarding Kisan Credit Card Scheme in the SLBC meeting. (copy of RBI letter enclosed as **Annexure 16.03**)



Anres 17.1

भारतीय रिजर्व बैंक RESERVE BANK OF INDIA

www.rbi.org.in

PNJ. FIDD. 31 /04.01.001/2018-19

July 11, 2018

The Convenor State Bank of India State Level Bankers' Committee (Goa) Local Head Office, Lead Bank Department Plot No. C-6, 'G' Block, Bandra (East), Mumbai - 400051

Dear Sir

SLBC Meeting – Agenda issues for discussion

With reference to the captioned meeting, we advise you to include the IBA letter No. SB.RBI.DBT.2017-18/3027 dated June 21, 2017 (copy enclosed) for discussion in the next SLBC Meeting.

Yours faithfully

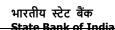
(Carey Mascarenhas) Assistant General Manager

Encls. : As above

वित्तीय समावेशन और विकास विभाग, गेरा इम्पीरिअम - II, 7 वीं मंज़िल पाटो प्लाझा, पणजी, गोवा 403 001. इंडिया फोन : +91-832-2467829, ईपीएबीएक्स क्रं: +91-832-2467888 फैक्स : +91-832-2970056 ई-मेल: gmincpanaji@rbi.org.in Financial Inclusion and Development Department, Gera Imperium - II, 7th Floor, Patto Plaza, Panaji, Goa 403 001. INDIA Tel.: +91-832- 2467829, EPABX No : +91-832-2467888 Fax : +91-832-2970056 Email: gmincpanaji@rbi.org.in

हिंदी आसान हैं ,इसका प्रयोग किजिए

ANNEXURE-16.01



1 108.

Indian Banks' Association

SOCIAL BANKING

SB/RBI/DBT/2017-18/3027-21st June, 2017

То

The Chief Executive of all Member Banks & All SLBC Conveners

Dear Sir(s) / Madam,

DBT & the Banker's Right to Set Off

RBI convened a meeting with select Public and Private Sector Banks and IBA on April 18, 2017 to discuss the issues of bankers' legal right to set-off and its implications in financial inclusion and implementation of DBT.

2. In the meeting, while the bankers stood by their legal right to setoff, there was a general consensus that banks may choose to forgo this right and not set off input subsidies specifically meant for relief measures extended by the Sovereign (Central or State Government). RBI opined that if the banks continue to set off subsidies/relief provided by the Government under various welfare schemes through Direct Benefit Transfer (DBT) then the borrower could not be benefitted and the purpose for which DBT was introduced could also be defeated. As such, RBI decided that an industry wide framework is evolved across the banking industry so that the DBTs are not affected while the bankers' legal right to setoff is also recognized. IBA was requested to look into this issue and evolve a common framework for the industry.

3. In this context, IBA convened a meeting of senior executives from select Public Sector and Private Sector Banks on 23rd May, 2017. In the meeting the following consensus emerged among the group of bankers:

- Banks are not agreeable to forgo their right to set off as a general rule.
- Banks will consider forgoing their right to set off in specific instances where the relief/assistance is linked to natural calamities such as flood, cyclone, earthquake etc. and are as a one-time measure based on the notifications issued by the Central/State Government.
- Banks are not agreeable to extend the concession to all cases of distribution of Government subsidy including subsidy routed through DBT, on a regular basis.
- Banks also don't have any specific policy under which banks consider ceding their legal right to set off.

4. The above views of the banks were conveyed to RBI vide our letter No. SB/RBI/DBT/2017-18/2889 dated 02nd June, 2017.

5. RBI has now vide letter No. FIDD.CO.FSD.No 5000/05.05.012/2016-17 dated June 14, 2017 requested IBA to convey the aforesaid decision(s) to all banks/SLBCs.

6. Member Banks may kindly take a note of the above views.

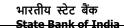
Yours faithfully,

(AI) Chalholra.

(D.K.Malhotra) Sr. Advisor

Stadium House, Block II & III, 6th Floor, 81-83, V.N. Road, Churchgate, Mumbal - 400 020. • Tel.: 91 22 2289 4800 • Fax: +91 22 2289 4804 Website : www.iba.org.in

71





SLBC Meeting - Additional Agenda issues for discussion

As you are aware, providing timely and affordable credit to the resource constrained segments of society is key to attaining inclusive growth. Reforming the tenancy laws in such a way which creates a win-win situation for both tenants as well as land owner seems the ideal way to extend credit to tenant farmers. Gol think tank NITI Aayog has released Model Land Leasing Act which tries to address the concerns of both the land owner and tenant.

2. In this regard, we request you to include (Credit Delivery Framework for Tenant Farmers) additional agenda issues for discussion in the next SLBC meeting.

3. You are also advised to constantly raise this issue in your State Level Bankers' Committee (SLBC) meeting and also apprise the State Government about the need for such a law.

4. You may also keep us updated of the developments and challenges in this regard from time to time.

Yours faithfully

(Carey Mascarenhas) Assistant General Manager

Mr. Revoudlan &

वित्तीय समावेशन और विकास विभाग, गेरा इम्पीरिअम - II, 7 वीं मंज़िल पाटो प्लाझा, पणजी, गोवा 403 001. इंडिया फोन : +91-832-2467829, ईपीएबीएबरा क्रं: +91-832-2467888 फैक्स : +91-832-2970056 ई-मेल: gmincpanaji@rbi.org.in Financial Inclusion and Development Department, Gera Imperium - II, 7th Floor, Patto Plaza, Panaji, Goa 403 001. INDIA Tel.: +91-832- 2467829, EPABX No : +91-832-2467888 Fax : +91-832-2970056 Email: gmincpanaji@rbi.org.in

हिंदी आसान हैं ,इसका प्रयोग किजिए

भारतीय स्टेट बैंक State Bank of Indi

ANNEXURE – 16.02

FI -8/11/2018-AC Government of India **Department of Financial Services**

Jeevan Deep Building, Parliament Street New Delhi - 110 001, Dated 30th July 2018

The Convenor, All SLBCs

Subject :

Enabling farmers access to easy liquidity on sale of agriculture produce

Sir

I am directed to refer to the subject cited above and to say that it has been brought to notice that farmers while selling their produce at Mandi and to government agencies at Minimum Support Prices (MSP), get paid through cheques which are required to be deposited into the farmer's account. The farmer is required to go back to his bank branch to deposit the cheque after which it takes another few days for the cheque to be cleared and amount to be credited in his account. Only after that the farmer is in a position to withdraw the money for his use including for agricultural operations.

This causes inconvenience to farmer as he is not able to withdraw cash or make 2. payments for his requirement immediately after receipt of the cheque for sale of the agricultural produce. The time lag in getting paid through a cheque and actual withdrawal of money causes inconvenience to the farmer in terms of getting access to easy liquidity, thus affecting and delaying the agricultural operations.

Efforts are being made to address this difficulty of the farmers by making З. electronic payments to the account of the farmer through RTGS, NEFT or IMPS, which enable credit immediately or on the same day. The farmers can then make payments or draw cash using the RuPay Debit Cards issued by Banks.

In view of above, it is requested to ensure that atleast one bank branch/extension 4. counter alongwith ATM is operational in every Mandi or in the close vicinity of the Mandi to enable the farmer to draw money using his Rupay Debit Card.

Yours faithfully,

AKI (A K Das) Under Secretary to the Government of India Email: acsec-bkg@nic.in Phone : 23748736

- 1. Copy to all PSBs
- 2. Copy to NABARD with a request to issue suitable instructions on the subject to **Regional Rural Banks and Cooperative Banks**
- 3. FI Section for information and appropriate action.

SLBC Meeting : Dt. 25-09-2018

भारतीय स्टेट बैंक State Bank of India

ANNEXURE 16.03



भारतीय रिज़र्व बैंक RESERVE BANK OF INDIA

www.rbi.org.in

PNJ. FIDD. 68 /04.01.001/2018-19

September 06, 2018

The Convenor State Bank of India State Level Bankers' Committee (Goa) Local Head Office, Lead Bank Department Plot No. C-6, 'G' Block, Bandra (East), Mumbai - 400051

Dear Sir

102nd SLBC Meeting for the quarter ended June, 2018

As you are aware, the Kisan Credit Card Scheme, by design has in-built operational flexibility and is perceived to be hugely beneficial to the farmers as it facilitates them to access their account multiple times with a single time documentation. However, there are several operational issues at the ground-level which act as obstacles to attain the desired result.

2. To understand the ground realities, a study on KCC loans had been conducted through the Regional Offices of Reserve Bank of India in the recent past. The findings of the study has highlighted the gaps in the implementation of the Scheme.

3. Some of the major issues are included in the Annex. We request you to discuss the issues in the ensuing SLBC Meeting for the quarter ended June, 2018.

Yours faithfully

(Carey Mascarenhas) Assistant General Manager

Encls.: As above

वित्तीय समावेशन और विकास तिभाग, गेरा इम्पीरिअम - II, 7 वीं मंज़िल पाटो प्लाझा, पणजी, गोवा 403 001. इंडिया फोन : +91-832-2467829, ईंभीएबीएक्स क्रं: +91-832-2467888 फैक्स : +91-832-2970056 ईं-मेल: gmincpanaji@rbi.org.in Financial Inclusion and Development Department, Gera Imperium - II, 7th Floor, Patto Plaza, Panaji, Goa 403 001. INDIA Tel.: +91-832- 2467829, EPABX No: +91-832-2467888 Fax: +91-832-2970056 Email: gmincpanaji@rbi.org.in

र्हिंदी आसान हैं ,इसका प्रयोग किजिए

	•	
. 1	=	
	2	
	D	
	2	
- 1	2	
- 2	5	
ē	5	
	ڌ	
	5	
	2	
	n	
	Č.	
Ģ	ň	
	2	
	÷	
	-	
5	2	
٦	3	
5		
	9	
0	2	
2		
:		
	-	
	•	
2	2	
2		
2	2	
t	5	
ũ	5	
-		
	-	
	5	
5	,	
.=		
5	ž.	
C)	
	3	
U	0	
Ľ.	2	
0	2	
2		
=		
5		
2		
5	3	
-	•	
2	2	
-	<u> </u>	
7	2	
č		
ā	5	
÷		
5	2	
Study on loan sanct		
i.	1	
c		
e		
0		
-		
5		
-		
6		
ž		

.

	Keport finding	Desirable outcome	Proposals for corrective action
ie st	The study revealed that loans were disbursed before the sowing season in	The study revealed that loans were Banks may implement the 'drawing disbursed before the sowing season in limit' clause. If hanks start adjusting	The single window available in KCC to meet all farmers need is not beind
% of	the sample accounts. 63% of	30% of the sample accounts. 63% of the drawing power as per the crop	utilized. The operational flexibility of the
es sa	the sample account shows money was drawn once and only in 31% of	the sample account shows money season, there would be lesser was drawn once and only in 31% of possibilities of the misuse of	scheme is not being utilized.
aci	the accounts, money was drawn on	agriculture loans. The farmer needs to	i) Banks may be advised to implement
ore 1	more than 5 occasions. 80% of the	be educated/ sensitized about how to	the 'drawing limits' for various purposes.
uno:	accounts reported a one-time repayment. Fixing of drawing limits	sately use the KCC cards and its associated benefits. The benefit of	They may adjust the drawing power as per the crop season. Credit discipline is
Dare	separately for Rabi and Kharif was not	KCC scheme envisaged as a revolving	not being maintained since drawing
ne ii	done in 74% of the sample accounts.	cash credit were not evident, resulting	power is not being adhered to.
		in sub-optimal KCC card usage.	
			ii) The farmer needs to be educated/
			sensitized about how to safely use the KCC
	State of the second		cards and its associated benefits.
e	The share of tenant farmers and	The SLBC forum may take proactive	The department has, as a part of strategy
alle	landless laborers was extremely low.	action in consultation with the State	2018-19 proposed to put in place a
≩	Only five states, viz. Tamil Nadu,	Administration for the introduction of	framework for credit delivery to tenant
san		official identification of tenant farmers	farmers in consultation with various
d B		such as issuing Loan Eligibility Cards	stakeholders (banks, NABARD, Govt.,
SS	class of farmers which makes up a	(LEC), Certificates of Cultivation (CoC)	SLBC etc.).

भारतीय स्टेट बैंक

.

State Bank of India

a Bonatali Barkean na an

B

4.

i

.

Annex

	Banks may be advised to adhere to the mandatory crop insurance as stipulated by Gol under the PMFBY scheme.	RDs may discuss with controlling heads under their jurisdiction whether insurance can be extended mandatorily while accepting loan applications.	Under the Interest Subvention Scheme guidelines 2017-18, aadhar linking of crop loan is mandatory for claim towards interest subvention.	Post-harvest loan against warehouse
	Banks must adhere to the Gol guidelines and through the SLBC forum impress the state govt. for timely issue of notification of crops/cultivated area.		Banks may adhere to the Gol guidelines especially as interest subsidy claim is moving towards direct credit to beneficiary account.	The benefit of 2% interest subvention was extended to small and marrinal
meagre 3% of the sample study. In the rural cooperatives it was 5%.	The PMFBY coverage was 63%, highest among PSBs (73%), followed by RRBs 59% and private banks (56%). The additional insurance coverage (PAIS. Health	the atory are all The FBY not The pted	Table PMEBY insurance scheme. 73% of the sample accounts were Ereported as aadhar seeded. Some of g the states reported commendable s progress in this regard viz. Gujarat, g UP and Telangana (94%) each, WB (93%) and TN (91%), other states like Maharashtra (48%), Haryana (52%), AP (53%), Punjab & Patna (56%) still have a long way to go. Assam has not started the process.	ed loan against ts. and those
	m		4	5

SBI

1

1

١

١

o	the	Т.,
lack ture.	e 0	С. 1911
as	adher	
such f infra	d to a	
old, ack o	uideli	
and k	D D D D D D D D D D D D D D D D D D D	
be	may Fed K	
could be multifold, such as lack awareness and lack of infrastructure.	Banks may be advised to adhere to the stipulated KCC guidelines.	
farmers since 2012 for a maximum period of six months on post-harvest loans against negotiable warehouse receipts. The purpose was to prevent distress sale of produce at unfavorable price.		
n ma) ost-h ware ware unfave	indicated existence of n harvesting and resowing n arises on account of the stipulated guideline indicates that the operat not being utilized by pan by paying only intere ted which indicates accounts for the purpos est subvention.	8 1.
for a on p able e was ce at u	exist g and hat th a util o util ing of the tion.	
2012 onths egoti rpose roduc	cated e vesting a ses on ses on ses on being being which unts for unts for unts for	
ix mce 2 ix mc nst n he pu e of p	s indi in harr o the not not not rted est su	
d of s agai agai ts. Tl ss sal	indings ind between har ituation ari ence to the argely indic ity is not fers. reported ng of loan reported ng interest s	
farmers since 2012 for a maximum period of six months on post-harvest loans against negotiable warehouse receipts. The purpose was to prevent distress sale of produce at unfavorable price.	The findings indicated existence of gaps between harvesting and resowing The situation arises on account of adherence to the stipulated guideline also largely indicates that the operatification indicates that the operatification indicates the purpose greening of accounts for the purpose claiming interest subvention.	
s. lettal	The study attempted to understand if there are bottlenecks such as cash gaps between two crops. In 71% of the sample study, the loan amount was credited to the farmer's account at the time of sanction itself. In only 36% of the cases, drawing limit was fixed separately for Kharif and Rabi and disbursed separately in 18% of the cases. the trend on repayment and harvesting were; 39% beyond 3 months; 17% between 1-3 months; 44% within 1 month. (As high as 70% of the accounts, sanction amount was drawn in a single instrument; renewal of loan by paying interest only was in vogue in private banks and RRBs predominantly in Telangana, Haryana and Gujarat.)	
loans were all beyond ₹ 3 I Banks are reluctant to extend benefit as it is prone to fraudu transactions and also lack transactioed warehousing facilitie accredited warehousing facilitie	The study attempted to underst there are bottlenecks such as cash between two crops. In 71% of the sample study loan amount was credited to farmer's account at the time sanction itself. In only 36% of the cases, di limit was fixed separate Kharif and Rabi and dist separately in 18% of the cas the trend on repayment and harv were; 39% beyond 3 months; 17% between 1-3 months; 44% within 1 month. (As high as 70% of the accounts, sa amount was drawn in a single instru- renewal of loan by paying interes was in vogue in private banks and predominantly in Telangana, Ha	
eyonc nt to one tu als using	udy attempted to un re bottlenecks such as in two crops. In 71% of the sample s loan amount was credi farmer's account at the sanction itself. In only 36% of the case limit was fixed seps Kharif and Rabi and separately in 18% of th ad on repayment and 39% beyond 3 months: 17% between 1-3 month 44% within 1 month. as 70% of the account was drawn in a single i I of loan by paying in vogue in private banks innantly in Telangana jarat.)	
all b elucta is pru and archo	udy attempted to re bottlenecks suc In 71% of the sarr loan amount was farmer's account is sanction itself. In only 36% of the limit was fixed Kharif and Rabi separately in 18% in on repayment 39% beyond 3 mo 17% between 1-3 44% within 1 mont i as 70% of the acc was drawn in a si vogue in private b inantly in Telan jarat.)	
vere are re as it fions ed wa	The study attempt there are bottleneck between two crops. In 71% of the loan amount farmer's acc sanction itse in only 36% limit was f Kharif and separately in the trend on repay were; 39% beyond 17% betweei 17% betweei 17% betweei amount was drawn i renewal of loan by was in vogue in priv predominantly in and Gujarat.)	- -
nns v nefit nsaci credit	The study a there are bot between two loan a farme sancti kharif Kharif Kharif Kharif Ashigh as 7 (As high as 7 renewal of Ic was in vogue predominantl and Gujarat.)	

and the state of the

SBI

7

۱

۱

١

i

Also all sitter also



Any other issues with the permission of the chair.

X-X-X-X-X-X-X-X *THANK YOU* X-X-X-X-X-X-X-X